# CUSTOM ENGINEERED SWITCHES

Engineered Solutions for The Most Severe Pressure, Vacuum and Temperature Applications







# **TABLE OF CONTENTS**

### PRESSURE SWITCHES



8

18

26

SQ Low Pressure Switch SM 10 Low Pressure Switch MM 11 Low Pressure Switch LM Low Pressure Switch CJ 13 Low Pressure Switch 14 XM High Pressure Switch 15 WX High Pressure Switch 16 CD High Pressure Switch **17** 

CF High Pressure Switch (Fixed Set Point)

# **VACUUM SWITCHES**



VM Vacuum Switch 20 NV Vacuum Switch VP 21 Vacuum Switch **22** Pressure / Vacuum Switch Optional Configurations

23 Pressure / Vacuum Switch Media Connection Designations

Pressure / Vacuum Switch Application Worksheet

# TEMPERATURE SWITCHES

28

29

30

31

32

34

35

25



TT Temperature Switch TD Temperature Switch TM Temperature Switch HT Temperature Switch TW Temperature Switch

Temperature Switch Media Connection Designations

Temperature Switch Optional Configurations

Temperature Switch Application Worksheet

# TRANSDUCERS



38	NT25	Transducer			
40	NT40	Transducer			
42	NT41	Transducer			
44	NT100	Transducer			
46	NT110	Transducer			
48	NES	Electronic Pressure Switch w/Relay Output			
50	NESD	Pressure Switch/Transducer			
52	NTBT	Pressure Transducer with Wireless Bluetooth			
54	NTBT-DL	Pressure Transducer with Wireless Bluetooth & Data Logging			
56	Wiring Diag	rams			
<b>57</b>	Cable Assemblies				

# RESOURCES

7	Basic Electrical Connection Options
58	Diaphragm Compatibility
59	Conversion Tables
60	Glossary of Terms



# **NEW THINKING**FOR BETTER SOLUTIONS

After more than seventy years of producing quality electrical, hydraulic, and pneumatic components for use in military and industrial applications, we've established ourselves as industry leaders in efficiency, flexibility, and customer service. Our line of custom engineered switches offers proven reliability and unmatched customization.

Parts made by Nason are used around the globe in the harshest of environments, where engineers and users depend on the precision and reliability we promise to each of our clients. Our switches undergo rigid testing to ensure reliable service. We leave nothing to chance, crafting and assembling all parts within our own plant in the United States.

Our offering of options in ratings, connections, and mounting is unmatched in the industry. Besides our extensive stock of legacy switches, we keep an incredibly diverse supply of optional media and electrical connections to match our clients' varied design specifications. Whatever your challenge, our technical support is available to you before and after the sale.









Our 70,000-square-foot manufacturing facility, staffed with experienced design engineers and customer service representatives, exists solely to meet your engineering needs, big or small. We offer free switch samples to let you make sure that our customized design fits your particular application, so you can specify Nason with confidence. And we require no minimum orders, so even the smallest design challenge is no problem. Once you've looked over our products' 3D CAD models and have made your design decisions, our extensive component inventory will ensure rapid assembly, often shipping products within days.

Contact Nason to see how our custom engineered switches can fit your exact application.



# **NASON SWITCH**

# DESIGNS ENSURE HIGH RELIABILITY

All of Nason's pressure switches use a snap-action electrical device activated by an elastomer diaphragm or piston, offering a precise and repeatable design. The snap-action design will maintain its state with contacts either open or closed, until a precise set point is reached when it will snap over center to a new state. It will remain in that state until a distinct change towards its original setting is sensed, at which time it will snap back to its original state. The design's snap- action feature prevents contact intermittency near its switch point, which is common in creeper designs. As system pressures fluctuate, our switches' inherent differential prevents searching. Nason uses only the highest quality snap-action switches. These switches and Nason's are UL, CSA, and military approved.

#### **ACCURACY**

Our elastomer diaphragm or piston, which moves a precise .040 of an inch, ensures accurate, instantaneous contact under all operating conditions. While nitrile is preferred for general use, we can also provide ethylene propylene, fluorocarbon, fluorosilicone, and neoprene, depending on your need. Nason tests 100% of its switches for accuracy.

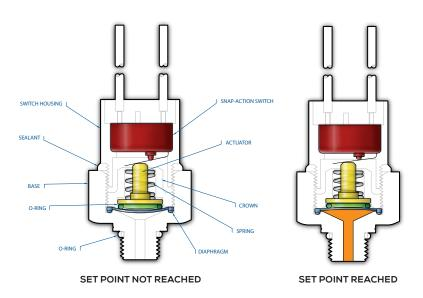
#### RELIABILITY

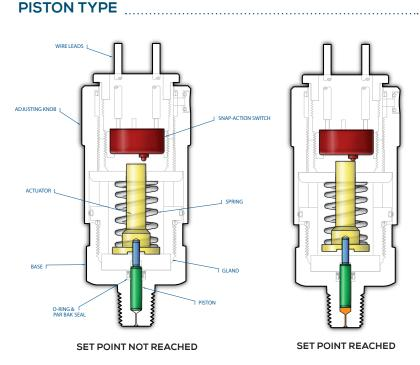
Under most operating conditions, Nason switches have an operational life of over one million cycles. Smart design, quality components, and careful assembly make a switch that easily outlasts the competition.

#### **FLEXIBILITY**

We offer media connections in NPT, BSP, SAE, JIS, DIN, MS, and many more (refer to page 23) as well as all the electrical connections depicted on the facing page.

#### DIAPHRAGM TYPE .....





# **ELECTRICAL CONNECTION OPTIONS**

# MORE THAN THE COMPETITION

Nason knows that your designs are used in all types of applications imaginable, so we want to make sure you have a choice of how you configure electrical connections. We offer you a wide and growing selection of connections, and if you want something else, just ask our design engineers for it.





Color Code: Pin Assignments: DIN Connector Pin Assignments: M12 Connector Pin Assignments: Black - Common A - Normally Open

#1 - Common

#1 - Common

Red - Normally Open **B** – Common

#2 - Normally Closed #2 - Not Used

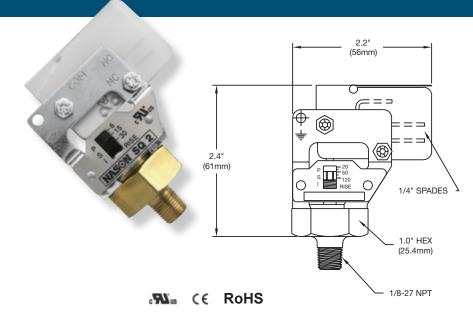
Blue - Normally Closed C - Normally Closed

#3 - Normally Open #3 - Normally Open #4 - Not Used #4 - Normally Closed

# PRESSURE SWITCHES



- Low to high pressure switch models with 2 psi to 7500 psi set points
- High-quality snap-action design
- Long-life elastomer diaphragms
- Proven sealed piston sensor on high-pressure models
- Over one million operating cycles
- 100% tested for accuracy
- Models for both pneumatic and hydraulic applications
- Adjustable and factory preset models
- Customizable
- NEMA 4 and 13 available



- Long-life elastomer diaphragm
- High-quality snap-action switch
- Fingertip adjustment
- Visual calibration
- Economical
- Quick delivery

# **Operating Specifications**

Set Point Range 2 - 120 PSI(.14 - 8.3 Bar)Set Point Tolerance ±1 PSI or 5% (.07 Bar) **Maximum Operating Pressure** 250 PSI (17 Bar) **Proof Pressure** 750 PSI (51 Bar)

Differential 10 - 20%

**Current Rating** 10 A @ 125/250 VAC 5 A @ 30 VDC

Media Connection 1/8" NPT Male Brass

Circuit Form **SPDT Electrical Connection** 1/4" Blades Diaphragm Material Buna N Cycle Life 1 Million

-20°F - +220°F **Operating Temperature** 

**Unit Weight** .2 lbs

#### In-Stock Low Pressure Switches



Model **Adjustment Range** 



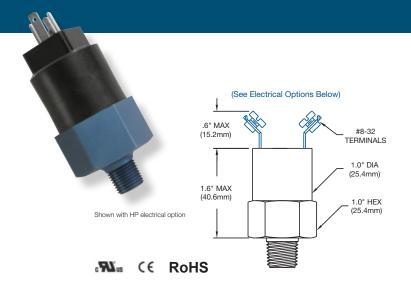
SQ-1 2 - 10 PSI



SQ-2 6 - 30 PSI



SQ-3 20 - 120 PSI



- Long-life elastomer diaphragm
- High-quality snap-action switch
- Factory preset
- Available in a wide range of configurations
- Economical
- Pneumatic and hydraulic applications
- NEMA 4, 13

## **Operating Specifications**

 $\textbf{Differential} \hspace{1.5cm} 8-16\%$ 

Current Rating5 A @ 250 VAC5 A @ 30 VDC (Resistive)Media ConnectionStandard: Brass (Optional: Aluminum, Nickel Plating,

Delrin, Zinc Plated Steel, 303 SS, 316 SS)

Circuit FormSPST-NO, SPST-NC or SPDTElectrical ConnectionSee Order Chart Below for Options

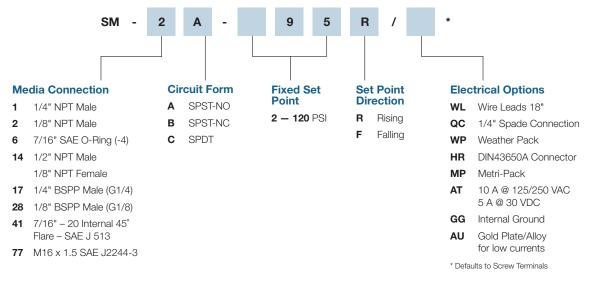
Diaphragm MaterialBuna NCycle Life1 Million


**Operating Temperature** -20°F - +220°F

Unit Weight .13 lbs

CHECK OUT
nasonptc.com/configure
to create your own custom CAD file

#### How to Order (Example: Part Number: SM - 2A - 95R /)





- Long-life elastomer diaphragm
- High-quality snap-action switch
- Factory preset
- Available in a wide range of configurations
- **Economical**
- Pneumatic and hydraulic applications
- NEMA 4, 13

# **Operating Specifications**

Set Point Range 2 - 120 PSI(.14 - 8.3 Bar)**Set Point Tolerance** ±1 PSI or 5% (.07 Bar) Maximum Operating Pressure 600 PSI (41 Bar) **Proof Pressure** 1800 PSI (124 Bar)

Differential 8 - 16%

**Current Rating** 5 A @ 250 VAC 5 A @ 30 VDC (Resistive) Media Connection Standard: Brass (Optional: Aluminum, Nickel Plating,

Delrin, Zinc Plated Steel, 303 SS, 316 SS)

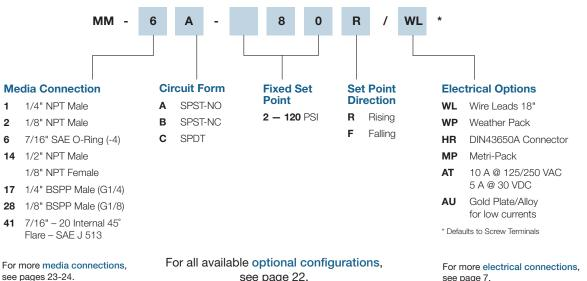
SPST-NO, SPST-NC or SPDT Circuit Form **Electrical Connection** See Order Chart Below for Options


Diaphragm Material Buna N 1 Million Cycle Life

**Operating Temperature** -20°F - +220°F

**Unit Weight** .16 lbs nasonptc.com/configure to create your own custom CAD file

#### How to Order (Example: Part Number: MM - 6A - 80R / WL)





- Long-life elastomer diaphragm
- High-quality snap-action switch
- Factory preset
- Available in a wide range of configurations
- Economical
- Pneumatic and hydraulic applications
- NEMA 4, 13

Shown with unibody housing and EF electrical option

Circuit Form



C€ RoHS

### **Operating Specifications**

Current Rating5 A @ 250 VAC5 A @ 30 VDC (Resistive)Media ConnectionStandard: Brass (Optional: Nickel Plating, Delrin,

Zinc Plated Steel, 303 SS, 316 SS) SPST-NO, SPST-NC or SPDT

**Electrical Connection** See Order Chart Below for Options

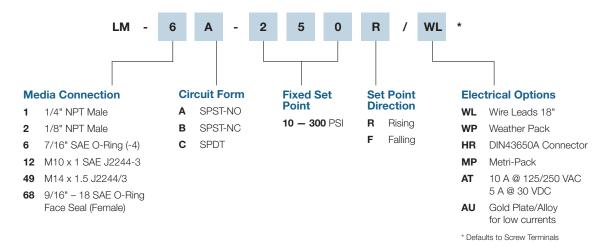
Diaphragm MaterialBuna NCycle Life1 Million

Operating Temperature -20°F - +220°F

Unit Weight .23 lbs

nasonptc.com/configure to create your own custom CAD file

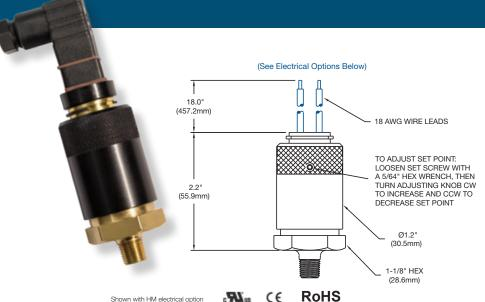
### How to Order (Example: Part Number: LM - 6A - 250R / WL)



For more media connections, see pages 23-24.

For all available optional configurations, see page 22.

For more electrical connections, see page 7.



- Long-life elastomer diaphragm
- High-quality snap-action switch
- Field adjustable
- Compact design
- Easily customized
- Quick delivery
- NEMA 4, 13

# **Operating Specifications**

Set Point Range3-120 PSI(.21-8.3 Bar)Set Point Tolerance $\pm 1$  PSI or 5%(.07 Bar)Maximum Operating Pressure250 PSI (Ranges 1-3)(17 Bar)

Proof Pressure750 PSI (Ranges 1 - 3) (51 Bar)

Current Rating3 A @ 125 VAC2 A @ 30 VDC (Resistive)Media ConnectionStandard: Brass (Optional: Aluminum, Nickel Plating,

Delrin, 303 SS, 316 SS)

Circuit Form SPST-NO, SPST-NC or SPDT

**Electrical Connection** See Order Chart Below for Options

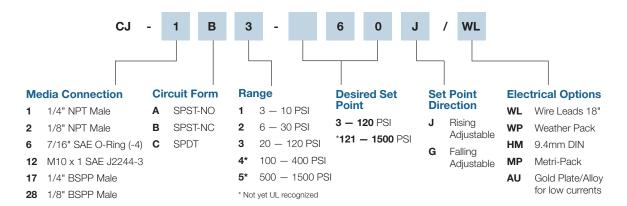
Diaphragm MaterialBuna NCycle Life1 Million

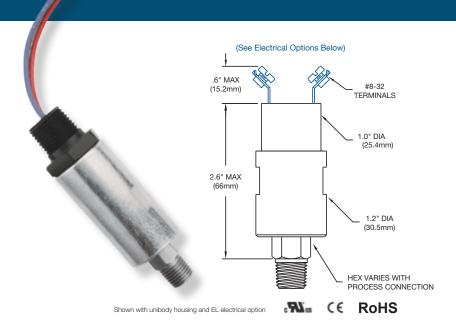
Operating Temperature -20°F - +220°F

Unit Weight .42 lbs

nasonptc.com/configure to create your own custom CAD file

### How to Order (Example: Part Number: CJ - 1B3 - 60J / WL)





- Long-life elastomer diaphragm
- High-quality snap-action switch
- Factory preset
- Compact design
- Available in a wide range of configurations
- Proven in the most demanding mobile hydraulic applications
- NEMA 4, 13

## **Operating Specifications**

**Differential** 8-16%

Current Rating5 A @ 250 VAC5 A @ 30 VDC (Resistive)Media ConnectionStandard: Zinc Plated Steel (Optional: Brass,

Nickel Plating, 303 SS, 316 SS) SPST-NO, SPST-NC or SPDT

Circuit FormSPST-NO, SPST-NC or SPDTElectrical ConnectionSee Order Chart Below for Options

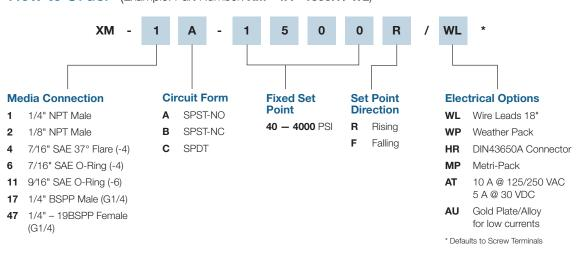
Diaphragm MaterialBuna NCycle Life1 Million

Operating Temperature -20°F - +220°F

Unit Weight .56 lbs

nasonptc.com/configure
to create your own custom CAD file

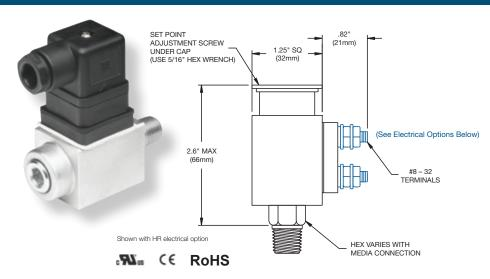
#### How to Order (Example: Part Number: XM - 1A - 1500R / WL)



For more media connections, see pages 23-24.

For all available optional configurations, see page 22.

For more electrical connections, see page 7.



- Long-life elastomer diaphragm
- High-quality snap-action switch
- Field adjustable
- Compact design
- Available in a wide range of configurations
- Proven in the most demanding mobile hydraulic applications
- NEMA 4, 13

## **Operating Specifications**

Set Point Range 50 - 5000 PSI (1.38 - 344 Bar)

**Set Point Tolerance** ±5 PSI or 5% (.34 Bar) **Maximum Operating Pressure** 5000 PSI (344 Bar) **Proof Pressure** 15000 PSI (1034 Bar)

Differential 3 - 10%

**Current Rating** 5 A @ 250 VAC 5 A @ 30 VDC (Resistive) Media Connection Standard: Zinc Plated Steel (Optional: Brass,

Nickel Plating, 303 SS, 316 SS)

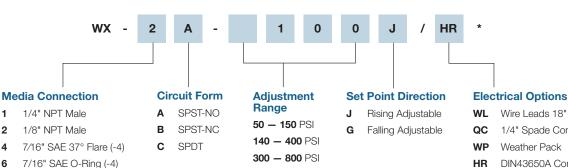
Circuit Form SPST-NO, SPST-NC or SPDT **Electrical Connection** See Order Chart Below for Options

Diaphragm Material Buna N Cycle Life 1 Million

**Operating Temperature** -20°F - +220°F **Unit Weight** .80 lbs

nasonptc.com/configure to create your own custom CAD file

#### How to Order (Example: Part Number: WX - 2A - 100J / HR)



11 9/16" SAE O-Ring (-6) 1/4" BSPP Male (G1/4)

1/4" - 18 NPTF SAE J516 (-4)

9/16" - 18 SAE O-Ring Face Seal

see pages 23-24.

700 - 2500 PSI

2000 - 5000 PSI

#### Wire Leads 18"

1/4" Spade Connection

Weather Pack

DIN43650A Connector

Metri-Pack

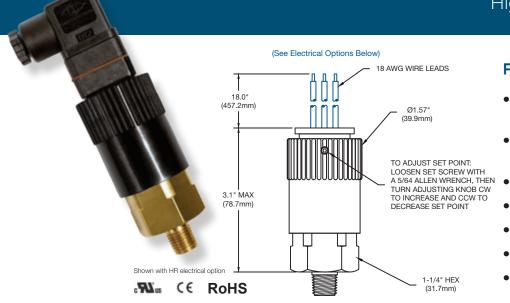
10 A @ 125/250 VAC 5 A @ 30 VDC

GG Internal Ground

Gold Plate/Alloy for low currents

\* Defaults to Screw Terminals

For all available optional configurations, For more electrical connections, For more media connections, see page 22. see page 7.



- Long-life elastomer diaphragm (Ranges 1 - 3)
- Proven sealed piston sensor (Ranges 4 - 8)
- High-quality snap-action switch
- Field adjustable
- Easily customized
- Quick delivery
- NEMA 4, 13

## Operating Specifications

Set Point Range 10 - 7500 PSI (.69 - 517 Bar)±5 PSI or 5% Set Point Tolerance (.34 Bar) 1000 PSI (Ranges 1 - 3)**Maximum Operating Pressure** (69 Bar)

5000 PSI (Ranges 4-7) (344 Bar) 7500 PSI (Range 8) (517 Bar) **Proof Pressure** 3000 PSI (Ranges 1 - 3) (206 Bar) 15000 PSI (Ranges 4 - 7) (1034 Bar)

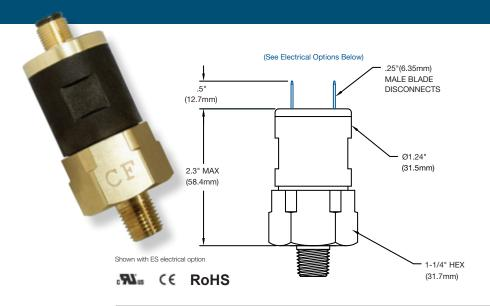
22500 PSI (Range 8) (1551 Bar)

#### Differential 10 - 20%**Current Rating** 5 A @ 250 VAC 5 A @ 30 VDC (Resistive) Media Connection Standard: Brass (Optional: Nickel Plating, 303 SS, 316 SS) Circuit Form SPST-NO, SPST-NC or SPDT **Electrical Connection** See Order Chart Below for Options Buna (Ranges 1 - 3) Diaphragm Material Hardened Steel Piston (Ranges 4 − 8) nasonptc.com/configure Cycle Life 1 Million to create your own custom CAD file -20°F - +220°F **Operating Temperature** .47 lbs (noryl adjustment knob); .70 lbs (metal adjustment knob) **Unit Weight**

#### How to Order (Example: Part Number: CD - 1B5 - 750J / EL) **Electrical Options** WL Wire Leads 18" Male Conduit 1/2" - 14 FL Female Conduit 1/2" - 14 HR DIN43650A Connector HH DIN43650A Range **Circuit Form Set Point Media Connection** Desired Plug Only **Set Point Direction** A SPST-NO 10 - 40 PSIPiston WP Weather Pack 10 - 7500 PSI Rising 25 - 100 PSI 1/4" NPT Male SPST-NC MP Metri-Pack Adjustable 50 - 200 PSI 3 3/4" SAE Male (-8) SPDT WD Deutsch Falling 100 - 400 PSI 11 9/16" SAE Male Adjustable AT 10 A @ 125/250 VAC 250 - 1000 PSI **Diaphragms** 5 A @ 30 VDC 500 - 2000 PSI 1/4" NPT Male **AU** Gold Plate/Alloy 1200 - 4500 PSI 7 for low currents 3/8" NPT Male 2400 - 7500 PSI

For more media connections, see pages 23-24.

For all available optional configurations, see page 22.



- Long-life elastomer diaphragm (Set Points: 10 — 300 PSI)
- Proven sealed piston sensor (Set Points: 100 — 4500 PSI)
- High-quality snap-action switch
- Easily customized
- Quick delivery
- NEMA 4, 13

## **Operating Specifications**

**Set Point Range** 10 — 4500 PSI (.69 — 310 Bar)

Set Point Tolerance±5 PSI or 5%(.34 Bar)Maximum Operating Pressure1000 PSI (Diaphragm Model)(69 Bar)5000 PSI (Piston Model)(344 Bar)

Proof Pressure3000 PSI (Diaphragm Model)(206 Bar)15000 PSI (Piston Model)(1034 Bar)

Differential10-20%Current Rating5 A @ 250 VAC5 A @ 30 VDC (Resistive)

Media Connection Standard: Brass (Optional: Nickel Plating,

303 SS, 316 SS)

Circuit FormSPST-NO, SPST-NC or SPDTElectrical ConnectionSee Order Chart Below for Options

Diaphragm Material Buna (Diaphragm Design)

Hardened Steel Piston (Piston Design)

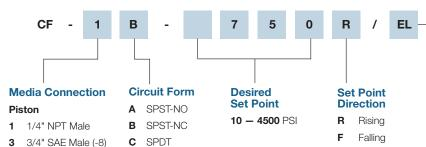
Cycle Life 1 Million

Operating Temperature -20°F - +220°F

Unit Weight .33 lbs (noryl switch housing); .38 lbs (metal switch housing)

# CHECK OUT nasonptc.com/configure to create your own custom CAD file





#### 11 9/16" SAE Male

#### Diaphragms

- 1 1/4" NPT Male
- 9 3/8" NPT Male

#### **Electrical Options**

- WL Wire Leads 18"
- EL Male Conduit 1/2" 14
- EF Female Conduit 1/2" 14
- HR DIN43650A Connector
- **HH** DIN43650A Plug Only
- WP Weather Pack
- MP Metri-Pack
- WD Deutsch
- **AT** 10 A @ 125/250 VAC 5 A @ 30 VDC
- **AU** Gold Plate/Alloy for low currents


For all available optional configurations, see page 22.

For more electrical connections, see page 7.

# **VACUUM** SWITCHES



- 1" to 29" vacuum models available
- Long-life elastomer diaphragms
- High-quality snap-action design
- Factory preset or field adjustable
- Over one million operating cycles
- 100% tested for accuracy
- NEMA 4 and 13 available



- Long-life elastomer diaphragm
- High-quality snap-action switch
- Factory preset
- Available in a wide range of configurations
- **Economical**
- NEMA 4, 13

# **Operating Specifications**

Set Point Range 4" - 29" Ha(102mm - 736mm Hg)

Set Point Tolerance ±2" Hg (50mm Hg) **Maximum Operating Pressure** 250 PSI (17 Bar)

Differential 20 - 40%

**Current Rating** 5 A @ 250 VAC 5 A @ 30 VDC (Resistive) Media Connection Standard: Brass (Optional: Aluminum, Nickel Plating,

Delrin, 303 SS, 316 SS)

Circuit Form SPST-NO, SPST-NC or SPDT **Electrical Connection** See Order Chart Below for Options

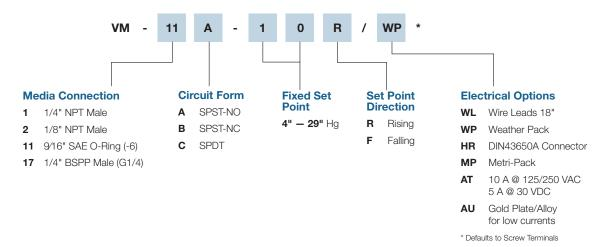
Diaphragm Material Buna N Cycle Life 1 Million -20°F - +220°F **Operating Temperature** 

.16 lbs

**Unit Weight** 

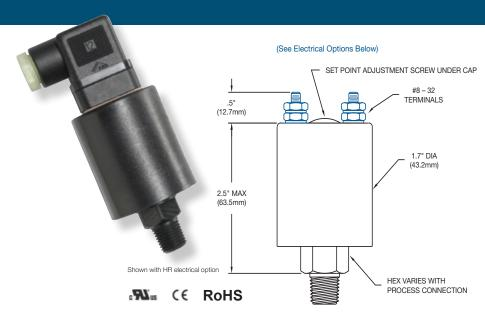
nasonptc.com/configure to create your own custom CAD file

#### How to Order (Example: Part Number: VM - 11A - 10R / WP)



For all available optional configurations, see page 22.

For more electrical connections, see page 7.



- Long-life elastomer diaphragm
- High-quality snap-action switch
- Factory preset or field adjustable
- Available in a wide range of configurations
- Economical
- NEMA 4, 13

## **Operating Specifications**

Set Point Tolerance±2" Hg(50mm Hg)Maximum Operating Pressure250 PSI(17 Bar)

**Differential** 20 - 40%

Current Rating5 A @ 250 VAC5 A @ 30 VDC (Resistive)Media ConnectionStandard: Brass (Optional: Aluminum, Nickel Plating,

Delrin, 303 SS, 316 SS)

Circuit FormSPST-NO, SPST-NC or SPDTElectrical ConnectionSee Order Chart Below for Options

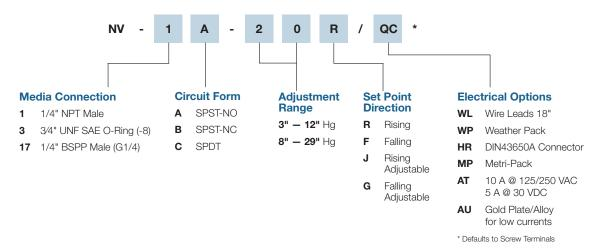
Diaphragm MaterialBuna NCycle Life1 Million

Operating Temperature -20°F - +220°F

Unit Weight .48 lbs

nasonptc.com/configure to create your own custom CAD file

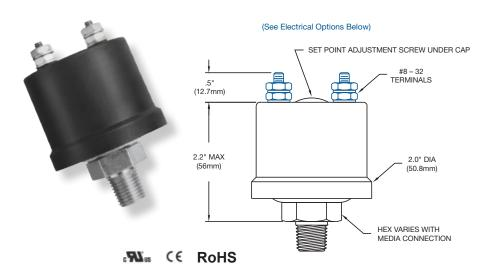
#### How to Order (Example: Part Number: NV- 1A - 20R / QC)



For more media connections, see pages 23-24.

For all available optional configurations, see page 22.

For more electrical connections, see page 7.



- Long-life elastomer diaphragm
- High-quality snap-action switch
- Factory preset or field adjustable
- Available in a wide range of configurations
- Economical
- NEMA 4, 13

# **Operating Specifications**

**Set Point Range** 1" - 29" Hg (25mm - 736mm Hg) 14" - 394" H2O

Set Point Tolerance±2" Hg(50mm Hg)Maximum Operating Pressure250 PSI(17 Bar)

**Differential** 20 - 40%

**Current Rating** 10 A @ 125/250 VAC 5 A @ 30 VDC

Media Connection Zinc Plated Steel

Circuit Form SPST-NO, SPST-NC or SPDT

**Electrical Connection** See Order Chart Below for Options

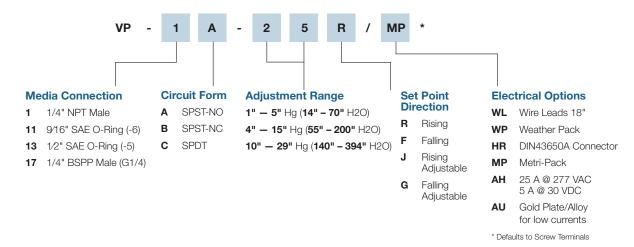
Diaphragm MaterialBuna NCycle Life1 Million

Operating Temperature -20°F - +220°F

Unit Weight .43 lbs

nasonptc.com/configure
to create your own custom CAD file

#### How to Order (Example: Part Number: VP - 1A - 25R / MP)



For all available optional configurations, see page 22.

## **Pressure / Vacuum Switch Part Number Configuration**

(Complete open boxes only. Shaded boxes should have been previously completed on individual switch pages.)

#### **Wire Length Settings** 3" Wire Length nasonptc.com/configure to create your own custom CAD file 2 6" Wire Length 12" Wire Length 3 18" Wire Length 4 24" Wire Length 5 36" Wire Length 6 48" Wire Length 7 60" Wire Length 8 Variant #\* Special Wire Length Media **Additional Options** Circuit **Setting Electrical Model Connector Form Set Point Direction** Connection 2 **Media Connection Electrical Connection Additional Options Modifier** HF DIN43650A 1/2" Conduit (Plug & Receptacle) **Diaphragms** Α Aluminum HH DIN43650A (Plug Only) BL Buna 50 Durometer В Brass HR DIN43650A Strain Relief (Plug & Receptacle) BT Buna 431T EP 559 PE

- Nickel Plating
- Р Delrin
- S Zinc Plated Steel
- Т 303 Stainless Steel
- 316 Stainless Steel

\* Variant # identifies this configuration as unique

to a specific customer

environmentally sealed

snap-action switch.

or application.

\*\* Ask about our new

- HP 9.4mm DIN (Plug Only)
- 9.4mm DIN (Plug & Receptacle) HM
- MP Metri-Pack Female 280 Series Sealed (Nason Standard)
- NP Metri-Pack Male 280 Series Sealed
- CP Metri-Pack Female 150 Series Sealed
- DP Metri-Pack Male 150 Series Sealed
- PP Boot (Military Connector)
- QC 1/4" Male Spade Quick Connect
- WL Wire Leads
- WP Weather Pack (Female)
- TP Weather Pack (Male)
- EL 1/2" NPT Male Conduit
- EF 1/2" NPT Female Conduit
- WD Deutsch Receptacle (DT04)
- Deutsch Plug (DT06) PD
- HL Lighted DIN (Plug & Receptacle)
- PT 10 - 32 Post
- **ES** M12 - 4PIN
- CL Sheathed 18 AWG
- SL SJO Cable

- EP
- FS Fluorosilicone
- Viton 514 GJ GJ
- HJ HNBR, 574 HJ
- NE Neoprene
- SI 71418 Silicone 80 DUR
- VT Viton 514 AD
- ΥP Viton 514 YP

#### 2. Contacts\*\*

- AT 10 A @ 125/250 VAC 5 A @ 30 VDC
- ΑU Gold Plate/Alloy for low currents
- AΗ 25 A @ 277 VAC 5 A @ 30 VDC

#### 3. **Other**

- Convolute (for wire leads)
- Internal Ground GG
- NF **NSF** Approved

# **Pressure / Vacuum Switches**

Option	Base Thread Size*	SM	ММ	LM	CJ	ХМ	wx	CD	VM	NV	VP
1	1/4 — 18 NPT Male	•	•	•	•	•	•	•	•	•	•
2	1/8 — 27 NPT Male	•	•	•	•	•	•	•	•	•	
3	3/4 — 16 UNF SAE O-Ring (-8)	•	•		•	•	•	•	•	•	
4	7/16 — 20 37° JIC Flare (-4)			•		•	•				
5	1/4 — 18 NPT Female		•				•	•			
6	7/16 — 20 O-Ring J514 (-4)	•	•	•	•	•	•	•		•	•
7	1/4 — 18 NPT Female (Obsolete) See Option 5										
8	1/8 — 27 NPT Female	•	•			•	•		•	•	•
9	3/8 — 18 NPT Male	•	•	•	•	•	•	•	•		
10	1/4 Female Stainless Steel (Obsolete) See Option 5										
11	9/16 — 18 SAE J514 O-Ring (-6)	•	•	•	•	•	•	•	•		•
12	M10 x 1 SAE J2244-3 O-Ring	•	•	•	•	•	•				
13	1/2 — 20 UNF SAE O-Ring (-5)	•	•			•	•	•	•		•
14	1/2 NPT Male 1/8 NPT Female	•	•							•	
15	7/16 — 20 Female SAE O-Ring (-4)					•	•	•			
16	7/16 — 20 Female SAE J 514 37 DEG			•		•	•				
17	1/4 BSPP Male (G1/4)	•	•	•	•	•	•	•	•	•	•
18	7/16 — 20 SAE J1926 O-Ring (Adjustable)					•	•				
19	1/8 BSPT JIS (R1/8)	•	•	•		•	•				
20	Tri-Clover					•	•				
21	1/4 BSPP Extended (G1/4)	•	•			•	•		•		
22	1/2 — 14 NPT Brass Male (IS Only)										
23	1/4 — 18 NPT SS Female (IS Only)										
24	10/32 INT 3/8 - 24 EXT	•	•								
25	1/4 NPT Plastic (Obsolete) See Option 1										
26	9/16 — 18 Female 37 DEG SAE J 514 (-6)			•		•	•	•			
27	1/2 BSPT — Male (R1/2)	•	•						•		
28	1/8 BSPP (G1/8)	•	•		•						
29	3/8 — 24 SAE O-Ring J514 (-3)	•	•			•	•				
30	1/4 BSPT (JIS) (R1/4)	•	•					•	•		
31	Flange (NS Only)										
32	M12 — 1.5 Metric	•	•								
33	NO LONGER AVAILABLE										
34	7/16 — 20 MS33649 Female*					•	•				
35	1/2 — 14 NPT (Male)	•	•	•		•	•				
36	9/16 — O-Ring Ext Boss (-6)			•		•	•				
37	3/8 — 24 2A Inverted Flare	•	•	•							
38	9/16 — 12 UNC (SR Only)	•	•					•		•	
39	1/4 — 18 NPTF SAE J516 (-4)					•	•	•			
40	M10X1 SAE J2244-3 (Obsolete) See Option 12										
41	7/16 — 20 Internal 45° Flare — SAE J 513	•	•						•		
42	9/16 — 18 SAE J1926 O-Ring (Adjustable)										
43	M10 x 1 SAE J2244-3 Extended	•	•								
44	1/4 — 18 NPT Female Extended					•	•				
45	9/16 — 18 Female SAE J514 O-Ring (-6)					•	•				
46	1/8 NPT Male Clipped Hex	•	•								
47	1/4 — 19 BSPP Female (G1/4)					•	•				

# **Pressure / Vacuum Switches**

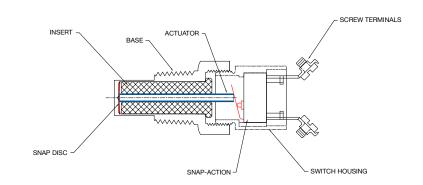
Option	Base Thread Size*	SM	ММ	LM	CJ	ХМ	wx	CD	VM	NV	VP
48	9/16 — 18 SAE J514 O-Ring (-6)										•
49	M14 x 1.5 J2244/3 O-Ring	•	•	•		•	•				
50	.302 — 32 Female										
51	M14 x 1.5 (19mm Hex)			•							
52	3/8 — 24 UNF W/ 1/4 BARB										
53	M12 x 1.5 SAE J2244/3 O-Ring						•				
54	1-1/8 Hex 1/4 NPT						•				
55	1/2 BSPP (G1/2)					•	•				
56	M10 x 1 Metric Pipe Thread						•				
	7/16 — 20 1-1/8 Hex										
57							•				
58	9/16 — 18 1-1/8 Hex					•	•				
59	1-11 — 1/2 NPT	_	_			_	_		_		
60	1/4 SAE J513 Female Flare Deflator	•	•			•	•		•		
61	9/16 — 18 SAE J514 37° Male					•	•	•			
62	NO LONGER AVAILABLE										
63	1/2 — 20 Extended	•	•								
64	3/8 — 19 BSPP (G3/8)	•	•								
65	3/4 — 14 NPT Male			•							
66	1/4 Tube Plastic	•									
67	9/16 — 18 SAE J1453 O-Ring Face Seal (-4)			•		•	•	•			
68	9/16 — 18 SAE O-Ring Face Seal (Female)			•		•					
69	11/16 — 16 SAE J1453 O-Ring Face Seal (-6)					•	•	•			
70	M10 x 1.25 Female Flare Deflator	•	•								
71	DX Face Seal Mount										
72	11/16 — 16 SAE O-Ring Face Seal (Female)			•							
73	M18 x 1.5 SAE J2244/3 O-Ring							•			
74	Special SM/MM Port Seal	•	•								
75	1/8 — 27 Straight with 1/8 Barb									•	
76	M8 x 1 SAE J2244-2 O-Ring	•	•								
77	M16 x 1.5 SAE J2244-3 O-Ring	•	•								
78	M16 x 1.0							•			
79	M14 x 1.5 For Washer Seal										
80	3/8 O-Ring Port Seal	•	•								
81	3/8 — 24 J512 (-3) 45° Flare					•					
82	5/16 — 24 For #13 O-Ring Seal	•	•								
83	M9 X 1.25 6G					•					
84	3/8 — 24 UNF 2A (-3) 37° Flare	•	•								
85	M10 X 1 DIN 3852 Type B			•							
86	3/4-14 Male $1/4-18$ NPT Female										
87	Top Manifold Mount (Seal)	•	•								
88	M16 X 1.5 For Copper Washer Seal	•	•								
89	M16 O-Ring Port Seal	•	•								
90	Stoelting Flange	•									
91	1/2 NPT Male 1/4 NPT Female	•	•			•					
92	3/8 BSPT (R3/8)	•	•			•					
93	7/16 — 20 For Washer Seal			•							

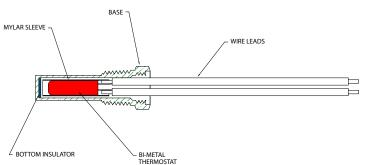
# **Pressure / Vacuum Switches**

So we can better meet your application needs, please take a moment to fill out this operation specifications form. Nason will provide a sample to your specifications.

1	Maximum Operatir	ng Pressure:		
2	Media:			
3	Set Point:	Rising	Falling	
		Rising Adjustable	Falling Adjustable _	
4	Circuit Form:	SPST-NO	SPST-NC SPDT	
5	Differential:			
6	Circuit:	Electrical AC_	VV	
		Load (Amps)	Resistive Inductive	Inrush
7	Media Connection:	:		
8	Electrical Connecti	on:		
9	Temperature:	Media	°F Ambient	_°F
10	Cycles:	per hour	Other (describe):	
	System: Application: What	New Design will switch control? (Attack	Redesign h circuit diagrams if available)	
14	Prototype(s) Requi	red by (Date):		
15	Estimated Annual U	Usage:	Target Net Price:	
Firr	m:			
	•			
	nail Address:			

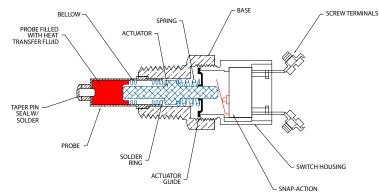
# TEMPERATURE SWITCHES





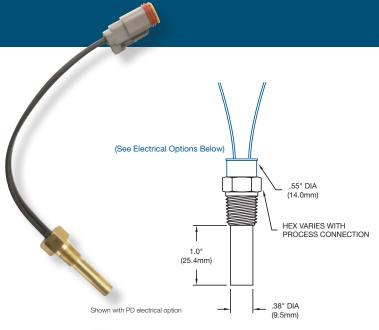
#### SNAP DISC THERMOSTAT DESIGN





- Models TT, TD, TM, and HT
- TT Bi-metal immersion temperature switch for low voltage/low current applications
- TD Snap disc design for high reliability with shock and vibration
- TM and HT Bellows design for high reliability with shock and vibration
- Available in a wide range of configurations
- NEMA 4 and 13 available
- 100% tested for accuracy

#### **BELLOWS THERMOSTAT DESIGN**



- Bi-metal immersion temperature switch
- Factory preset temperature
- Direct action contacts/minimum hysteresis
- Gold diffused, fine silver contacts
- Available in a wide range of configurations
- Economical and compact
- NEMA 4, 13

#### ₽Nus C€ RoHS

## **Operating Specifications**

Set Point Range  $40^{\circ} - 300^{\circ}F$  $(4^{\circ} - 149^{\circ}C)$ Set Point Tolerance ±5°F  $(2.8^{\circ}C)$ Maximum Temperature 325°F (163°C)

**Current Rating** 3 A @ 240 VAC 2 A @ 24 VDC (Resistive)

**Probe Length** 

1" Media Connection Standard: Brass (Optional: 303 SS, 316 SS)

Circuit Form SPST-NO or SPST-NC

**Electrical Connection** See Order Chart Below for Options

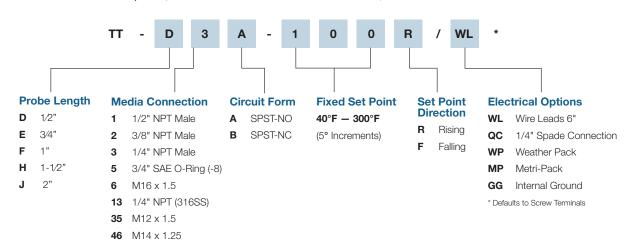
Maximum External Pressure 5000 PSI

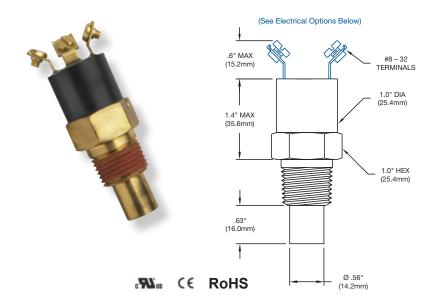
**Unit Weight** .09 lbs Installation Torque 15 ft lbs

nasonptc.com/configure to create your own custom CAD file

Smaller than 3/8" NPT Male = 5 - 10 ft lbs

How to Order (Example: Part Number: TT - D3A - 100R / WL)





- Utilizes snap disc approach to sense temperature
- High-quality snap-action switch
- Factory preset
- Shock and vibration resistant
- Available in a wide range of configurations
- Economical
- NEMA 4, 13

# **Operating Specifications**

Set Point Range  $150^{\circ} - 300^{\circ}F$   $(65^{\circ} - 149^{\circ}C)$ Set Point Tolerance  $\pm 5^{\circ}F$   $(2.8^{\circ}C)$ 

Set Point Tolerance  $\pm 5\,^{\circ}\text{F}$  (2.8°C) Maximum Operating Temperature 325°F (163°C)

**Differential**  $8-16^{\circ}\text{F}$ 

Current Rating 5 A @ 250 VAC 5 A @ 30 VDC (Resistive)

Media Connection Standard: Brass (Optional: 303 SS, 316 SS)

Circuit FormSPST-NO, SPST-NC or SPDTElectrical ConnectionSee Order Chart Below for Options

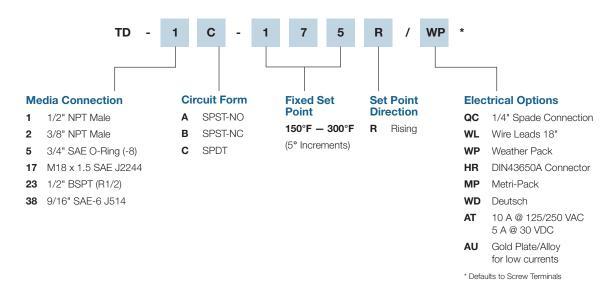
Maximum External Pressure 2500 PSI

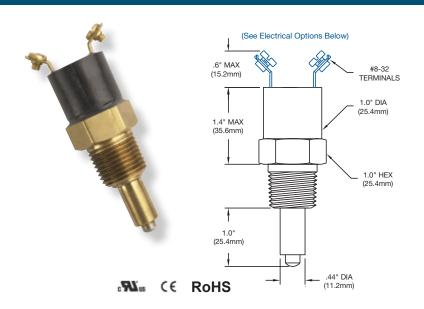
Unit Weight.21 lbsInstallation Torque15 ft lbs

nasonptc.com/configure to create your own custom CAD file

Smaller than 3/8" NPT Male = 5 - 10 ft lbs

#### How to Order (Example: Part Number: TD - 1C - 175R / WP)





- Utilizes bellows mechanism to sense temperature
- High-quality snap-action switch
- Factory preset
- Shock and vibration resistant
- Available in a wide range of configurations
- NEMA 4, 13

# **Operating Specifications**

Set Point Range  $40^{\circ} - 300^{\circ}F$  $(4^{\circ} - 149^{\circ}C)$ ±5°F Set Point Tolerance (2.8°C)

**Maximum Operating Temperature** 100°F above set point (325°F max)

Differential  $8 - 16^{\circ}F$ 

**Current Rating** 5 A @ 250 VAC 5 A @ 30 VDC (Resistive) Media Connection Standard: Brass (Optional: 303 SS, 316 SS)

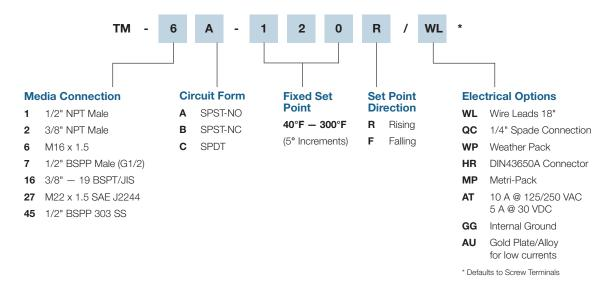
Circuit Form SPST-NO, SPST-NC or SPDT **Electrical Connection** See Order Chart Below for Options

Maximum External Pressure 500 PSI **Unit Weight** .19 lbs Installation Torque 15 ft lbs

nasonptc.com/configure

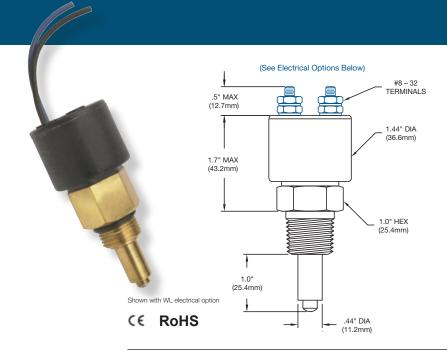
Smaller than 3/8" NPT Male = 5 - 10 ft lbs

#### How to Order (Example: Part Number: TM - 6A - 120R / WL)



For all available optional configurations, For more media connections, see page 34.

For more electrical connections, see page 7.



- Utilizes bellows mechanism to sense temperature
- High-quality snap-action switch
- Factory preset
- Shock and vibration resistant
- Available in a wide range of configurations
- NEMA 4, 13

# **Operating Specifications**

Set Point Range  $40^{\circ} - 300^{\circ}\text{F}$   $(4^{\circ} - 149^{\circ}\text{C})$ Set Point Tolerance  $\pm 5^{\circ}\text{F}$   $(2.8^{\circ}\text{C})$ 

**Maximum Operating Temperature** 100°F above set point (325°F max)

**Differential**  $8-16^{\circ}\text{F}$ 

Current Rating10 A @ 125/250 VAC5 A @ 30 VDCMedia ConnectionStandard: Brass (Optional: 303 SS, 316 SS)

Circuit FormSPST-NO, SPST-NC or SPDTElectrical ConnectionSee Order Chart Below for Options

Maximum External Pressure See Order Chart Below for Options

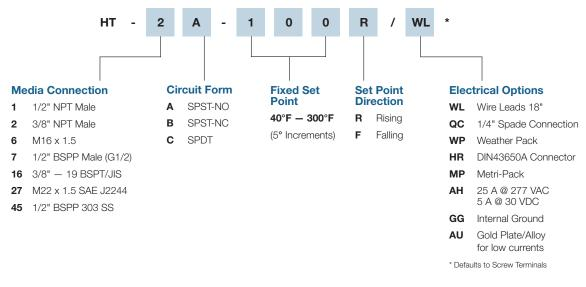
500 PSI


Unit Weight.23 lbsInstallation Torque15 ft lbs

Smaller than 3/8" NPT Male = 5 - 10 ft lbs

# nasonptc.com/configure to create your own custom CAD file

#### How to Order (Example: Part Number: HT - 2A - 100R / WL)





- Snap action immersion temperature switch
- Factory preset temperature
- Hysteresis built in
- Available in a wide range of configurations
- Economical and compact
- NEMA 4, 13

## **Operating Specifications**

**Set Point Range**  $120^{\circ} - 285^{\circ}\text{F}$   $(50^{\circ} - 140^{\circ}\text{C})$ 

Set Point Tolerance $\pm 5^{\circ}$ F(2.8°C)Maximum Temperature $163^{\circ}$ F(325°C)

Current Rating 10 A @ 120 VAC 5 A @ 240 VDC 4 A @ 12VDC

**Differential** 30%C of the set point (nominal)

Cycle Life 10,000 cycles (Depending on amp draw)

Probe Length 1.0" standard

Media Connection Standard: Brass (Optional: 303 SS, 316 SS)

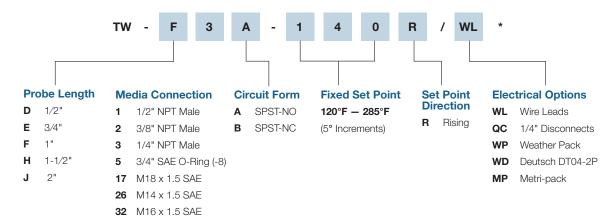
Circuit Form Normally close or normally open

Electrical Connection Wire leads standard - See options below

Maximum External Pressure 5000 PSI

nasonptc.com/configure
to create your own custom CAD file

#### How to Order (Example: Part Number: TW - F3A - 140R / WL)



# **Temperature Switches**

	erature Switches	TT Model Probe Code							
Ontion	Base Thread Size*	TD	TM/UT	D 1/2" Probe	E 3/4" Probe	F 1" Probe	<b>G</b> 1-1/4" Probe	<b>H</b> 1-1/2" Probe	<b>J</b> 2" Probe
1	1/2 NPT Male	•	•	• •	5/4 PTODE	• •	1-1/4 Probe	•	• Probe
2	3/8 NPT Male	•	•	•	•	•		•	•
3	1/4 NPT Male			•	•			•	•
4	3/8 NPT (1PC)		•						
5	3/4 — 16 SAE O-Ring (-8) J514	•	•	•	•	•		•	•
6	M16 x 1.5 NON SAE		•	•	•	•			•
7	1/2 BSPP (G1/2)	•	•		•				•
8	1/2 NPT (1PC)		•						
9	3/8 NPT (Short) NON SAE		•						
10	M14 x 1.5 (Nickel Plated) NON SAE				•				
11	M14 x 1.5 NON SAE				•	•			
12	1/2 NPT (Nickel Plated)		•			•	•		
13	1/4 NPT (316SS)			•	•	•			
14	1/2 BSPP Extended		•						
15	3/4 — 16 SAE O-Ring (-8) Short J514		•						
16	3/8 — 19 BSPT (R3/8)	•	•	•			•		
17	M18 x 1.5 SAE J2244/3 O-Ring	•	•	•	•	•			
18	1/4 NPT (Nickel Plated)			•	•				
19	1/2 NPT (316SS-1PC)		•						
20	1/2 NPT (Very Short)		•						
21	3/8 NPT (Very Short)		•						
22	M16 x 1.5 45° Flare				•				
23	1/2 BSPT (R1/2)	•	•			•			
24	1/2 NPT (316SS)					•			
25	3/8 NPT (Nickel Plated) 1PC		•						
26	M14 x 1.5 SAE J2244/3 O-Ring			•	•	•			
27	M22 x 1.5 SAE J2244/3 O-Ring	•	•			•			
28	1/4 — 19 BSPT (R1/4)				•				
29	3/8 — 19 BSPP (G3/8)				•			•	

<sup>\*</sup>Call Nason at 800.229.4955 if you don't see the media connection that fits your application. Note: Consult factory for materials and stock.

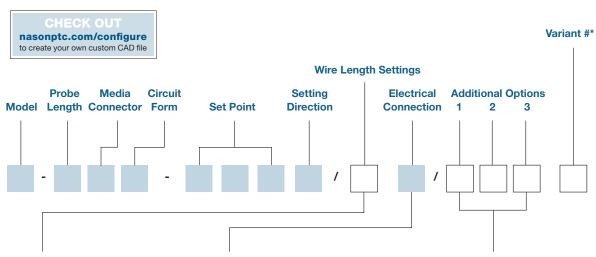
# **Temperature Switches**

	refuture Switches			TT Model Probe Code					
Option	Base Thread Size*	TD	TM/HT	D 1/2" Probe	E 3/4" Probe	F 1" Probe	<b>G</b> 1-1/4" Probe	<b>H</b> 1-1/2" Probe	J 2" Probe
30	3/8 NPT (316SS)			•	•	•			
31	3/4 — 16 UNF (304 SS)		•						
32	M16 x 1.5 (SAE) J2244/3								
33	5/8 — 18 SAE J513 45° Flare			•	•				
34	1/2 NPT (Short) Male		•						
35	M12 x 1.5 SAE J2244/3			•		•			
36	3/4 — 16 SAE O-Ring (Nickel Plated)								
37	M14 x 1.5 Taper Thread								
38	9/16 — 18 SAE J514 O-Ring (-6)	•		•	•	•	•	•	•
39	M16 x 2.0			•					
40	1/2 — 20 UNF SAE J514 O-Ring (-5)			•		•			
41	3/8 — 24 SAE J514 O-Ring (-3)			•					
42	1/8 NPT Male			•		•			
43	1/4 — 19 BSPP (G1/4)			•		•			
44	M16 x 1.5 303 SS					•			
45	1/2 BSPP 303 SS (G1/2)	•	•						
46	M14 x 1.25					•			
47	M16 x 1.5 45° Flare			•		•			
48	7/16 — 20 SAE J514 O-Ring (-4)			•		•			
49	1 1/16 — 12 SAE J514 O-Ring (-12)	•		•					
50	1/8 — 28 BSPT (R1/8)			•					
51	M20X 1.5 Taper								
52	3/8 NPT 303 SS Male								
53	M16 X 1.5 For Washer			•	•	•		•	•
54	M10 X 1.5								
55	1/8 — 28 BSPP (G 1/8)			•					
56	M12 x 1.5 For Washer			•					
57	3/8 — 19 BSPP Washer (G3/8)			•					
58	1/4 — 19 BSPP (G1/4) 316 SS					•			
59	7/8 — 14 SAE J514 O-Ring (-10)		•						
60	3/4 — 16 SAE J514 O-Ring (-8)		•						
61	M10 x 1.0						•		
62	3/4 — 16 for Washer Seal			•					
	n at <b>800.229.4955</b> if you don't see the media conne				-				

<sup>\*</sup>Call Nason at 800.229.4955 if you don't see the media connection that fits your application. Note: Consult factory for materials and stock.

### **Temperature Switch Part Number Configuration**

(Complete open boxes only. Shaded boxes should have been previously completed on individual switch pages.)



# Wire Length Settings

- 1 3" Wire Length
- 2 6" Wire Length
- 3 12" Wire Length
- 4 18" Wire Length
- 5 24" Wire Length
- 6 36" Wire Length
- 7 48" Wire Length
- 8 60" Wire Length
- 9 Special Wire Length

#### **Electrical Connection**

- **HF** DIN43650A 1/2" Conduit (Plug & Receptacle)
- **HH** DIN43650A (Plug Only)
- HR DIN43650A Strain Relief (Plug & Receptacle)
- **HP** 9.4mm DIN (Plug Only)
- HM 9.4mm DIN (Plug & Receptacle)
- MP Metri-Pack Female 280 Series Sealed (Nason Standard)
- NP Metri-Pack Male 280 Series Sealed
- CP Metri-Pack Female 150 Series Sealed
- **DP** Metri-Pack Male 150 Series Sealed
- **PP** Boot (Military Connector)
- QC 1/4" Male Spade Quick Connect
- WL Wire Leads
- WP Weather Pack (Female)
- **TP** Weather Pack (Male)
- **EL** 1/2" NPT Male Conduit
- EF 1/2" NPT Female Conduit
- **WD** Deutsch Receptacle (DT04)
- **PD** Deutsch Plug (DT06)
- **HL** Lighted DIN (Plug & Receptacle)
- **ES** M12 4PIN
- **CL** Sheathed 18 AWG Primaries
- SL SJO Cable

#### **Additional Options**

- 1. Contacts\*\*
- **AT** 10 A @ 125/250 VAC 5 A @ 30 VDC
- **AU** Gold Plate/Alloy (for low currents)
- **AH** 25 A @ 277 VAC 5 A @ 30 VDC
- 2. Ground
- **GG** Internal Ground
- 3. Other
- **VL** Convolute (for wire leads)

Variant # identifies this configuration as unique to a specific customer or application.

<sup>\*\*</sup> Ask about our new environmentally sealed snap-action switch.

# **Temperature Switches**

So we can better meet your application needs, please take a moment to fill out this operation specifications form. Nason will provide a sample to your specifications.

1	Media:			
2	Set Point:	Rising	(°F or °C) Falling	(°F or °C)
3	Differential:	Yes No		
4	Circuit Form:	SPST-NO SPS	T-NC SPDT	
5	Circuit:	Electrical AC	VV	
		Load (Amps)	Resistive Inductive	Inrush
6	Pressure:	System (Normal)	(Maximum)	
7	Temperature:	System (Normal)	(Maximum)	(Minimum)
		Ambient (Normal)	(Maximum)	(Minimum)
8	Media Connection:			
9	Electrical Connectio	n:		
10	Cycles:	per hour Oth	ner (describe):	
11	Other Special Requi	irements (attach separate shee	et if necessary):	
12	System:	New Design Re	design	
13	Application: What w	vill switch control? (Attach circu	uit diagrams if available)	
_				
14	Prototype(s) Require	ed by (Date):		
15	Estimated Annual U	sage:	Target Net Price:	
Firr	m:			
Ad	dress:			
Pro	oject Number or Nam	ne:		
Na	me & Title:		Phone:	
Fm	ail Address:			

# **TRANSDUCERS**



- New models NT110, NT41, NES, NESD, NTBT, and NTBT-DL
- Basic to highly customized models
- Hydraulic and pneumatic designs
- Models with accuracy ranges of 1%, .4% and .25%
- Vacuum ranges to 10,000 PSI
- IP69K seal available for the NT25, enabling high-pressure wash down capability
- Compact designs
- Custom outputs and ranges available
- Multiple industry applications

- Totally digital proprietary design
- Innovative redundant sensing elements
- 24V digital output for pressure or temp switch point
- Voltage and current outputs
- Custom pressure ranges and outputs available
- More standard pressure ranges, industry first
- Optional 4x over pressure is available up to 5,000 PSI
- 0.25% accuracy
- ASIC technology, no zero/span potentiometers
- All stainless steel welded housing
- IP-69K rated seal available (high pressure wash down)
- Innovative low current consumption, ideal for custom wireless solutions
- Programmable systems available for OEM/systems integrators for in-house configuring of outputs, ranges and set points to reduce inventory and lead times
- Calibration certificates available (contact customer service)



#### **Description**

The NT25 Series digital/configurable is an industry first. This industrial pressure transducer features stability and accuracy over a wide temperature range. It is lower in cost than competitive units typically not found in older analog designs. It is also plug and play, which is not found in most lowergrade competitive units.

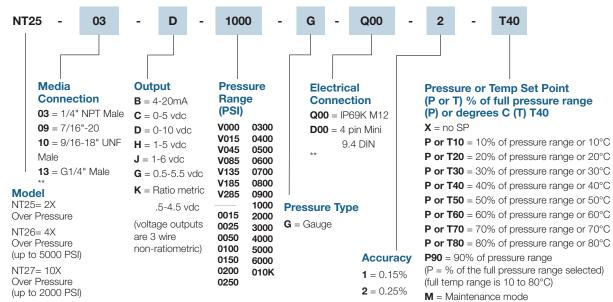
With its proprietary digital/ASIC technology, the NT25 Series features field-proven redundant sensing elements without the need for solder in resistors or trim pots that can drift over time. This provides years of excellent performance and reliability even in the harshest applications. This combined with optional

4x over pressure and the optional integrated temperature or pressure digital switch feature, makes the NT25 Series truly an industry first and second to none.

For extreme applications where power washers are used for wash down, the NT25 Series optional IP69K seal, another industry first, makes it ideal no matter what the environment.

With its flexible, low-power design and lower manufacturing costs, the NT25 Series offers outstanding value and makes it ideal for custom wireless applications.

# How to Order (Example: Part Number: NT25 - 03 - D - 1000 - G - Q00 - 2 - T40)



<sup>\*\*</sup> Consult factory for further OEM options.

**Performance** Performance @ 25°C (77°F)

0.25% BFSL (includes: non-linearity, hysteresis and non-repeatability) Accuracy

Overange Protection 2x Rated Pressure or optional 4x and 10x

Pressure Range see ordering chart - up to 6000 PSI (690 bar) (optional higher ranges available)

5x or 20,000 PSI, whichever is less **Burst Pressure** 

Pressure Cycles >100 million Update Time <=1msec

Digital Output Optional digital output for pressure or temp switch point

(not available on 4-20mA output units)

**Environmental Data** 

Temperature

-40° to 100°C (-40 to 212°F) Compensated Temperatures Operating Temperatures -40° to 100°C (-40 to 212°F) Storage -40° to 125°C (-40° to 250°F)

Total Error Band (TEB) 0.9%

Stability 0.25% FS typical (1 year)

100g, 6 ms, 1/2 sine per EN 60068-2-27, EN 60068-2-29 Shock 12g peak, 10 to 2000 Hz per EN60068-2-6, EN60068-2-64 Vibration

EMI/RFI Protection

Up to IP-69K available (high pressure wash down) Rating

**Mechanical Configuration** 

Pressure Connections See ordering chart

Wetted Material 17-4PH stainless steel (for other materials consult factory)

**Electrical Connection** 9.4 Din, IP-69K 4 pin M12 Connector

Case (housing) 304 stainless steel

**Electrical Data** 

Excitation 4.0-28 VDC, Typ (must be at least 0.3V above full output voltage)

(7.5 VDC min for 4-20mA)

Output see ordering chart

Output Load 0-800 Ohms @ 10-28 VDC for current output 10K Ohms minimum

for voltage outputs

Current Consumption 25mA max (current output), <5mA (voltage output)

without digital output, <8mA with digital output

Output Noise <2mV RMS Reverse Polarity Protection Yes

Zero Offset 1%

**CE** Approval

Yes. Shield must be attached to connector housing (not tested with cable lengths over 30 meters).

Set Point for Either Pressure

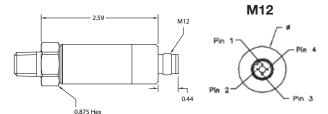
or Temperature

Maintenance Mode

For pressure, this is done by selecting a percentage of your transducer's full range and this will be the set point (40% of a 1000 PSI range will have the set point at 400 PSI) "P40". For temperature, simply select in degrees C where you want the set point to be (selecting 40°C will be represented by "T40" in the part number).

The maintenance mode output indicates 1/2 bridge failure.

#### **Electrical Connections**



# NT25 M12 Pin Assignments

Voltage Units Current Units Pin 1 = - Power Supply Pin 1 = + Power Supply Pin 2 = OutputPin 2 = N/CPin 3 = Common Pin 3 = OutputPin 4 = N/CPin 4 = Digital Output (optional)

# 9.4 mini Din 0 0.875 Hex

#### NT25 9.4 Pin Assignments

Voltage Units Current Units Pin 1 = + Power Supply Pin 1 = + Power SupplyPin 2 = - Power Supply Pin 2 = Output Pin 3 = Output Pin 3 = N/CPin 4 = Digital Output (optional) Pin 4 = N/C

- Vacuum ranges to 10,000 PSI
- Various outputs
- Compact designs
- 316 stainless steel wetted parts
- Low cost
- Better 0.4% accuracy
- Custom outputs and ranges available
- OEM tested and approved

# **Application**

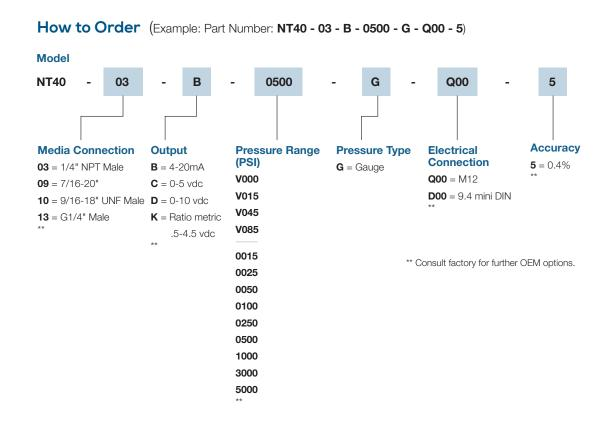
- Hydraulic/mobile hydraulic
- Pneumatic systems
- Food and beverage Industry
- Refrigeration systems
- Pumps and compressors
- Energy and water management
- Construction and agricultural equipment



# **Description**

The NT40 Series Pressure Transducer utilizes piezoresistance technology in an all stainless steel body. It is compact in size, has long term stability, is easy to install, and is very economical, as well as reliable.

The NT40 sets a new price-performance standard for low cost, high volume commercial and industrial applications.



#### Input

Supply Voltage 8-28 VDC

Pressure Range VAC to 10,000 PSI
Proof Pressure 1.5 x full scale
Burst Pressure 3 x full scale

Fatigue Life More than 4 million cycles

#### **Performance**

Accuracy 0.4%

Stability 0.2% full scale

Compensated Temperatures -10 to 75°C (14 to 167°F) Operating Temperatures -20 to 80°C (-4 to 176°F)

Zero and Span Offset Tolerance 1.5%

#### **Mechanical Configuration**

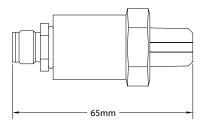
Pressure Port 1/4 NPT (standard) \*

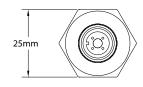
Electrical Connection M12 \*

Sealing Rating IP67 when used with M12 cable assembly

Diaphragm Material 0-75 PSI = 316 SS • 100-1500 PSI = Ceramic • 2,000-10,000 PSI = 17 - 4 SS

For best performance, use shielded cables. Mating cable assemblies sold separately. \* Consult factory for further OEM options.





#### **Electrical Connections**

Signal	Function	Color	Pin	<b>Electrical Connector</b>
0-5V	Supply V +	Red	1	DIN 4 pin (9.4)
	Com	Black	2	
	Output	White	3	3
				$\left(2 \right) \left(1\right)$
4-20mA	Supply V	Red	1	4
	Output	Black	2	not used
0-5V	Supply V +	Black	1	M12
	Output +	Red	2	
	Com	White	3	1 - (000) 3
4-20mA	Supply V +	Brown	1	
	Output	Blue	3	ż

- Vacuum ranges to 285 PSI or 3 to 10,000 PSI
- Various outputs
- Compact designs
- 316 stainless steel housing
- All stainless steel wetted parts
- Low cost
- Better 0.4% accuracy
- Custom outputs and ranges available
- OEM tested and approved
- Low power consumption
- High 125°C (257°F) operating temperature

# **Application**

- Hydraulic/mobile hydraulic
- Pneumatic systems
- Food and beverage Industry
- Refrigeration systems
- Pumps and compressors
- Energy and water management
- Construction and agricultural equipment



5

**Accuracy** 

5 = 0.4%

( € RoHS

# **Description**

The NT41 Series Pressure Transducer utilizes piezoresistance technology in an all stainless steel body. It is compact in size, has long term stability, is easy to install, and is very economical, as well as reliable.

The NT41 sets a new price-performance standard for low cost, high volume commercial and industrial applications.

#### How to Order (Example: Part Number: NT41 - 03 - B - 0500 - G - Q00 - 5) Model **NT41** 03 0500 Q00

**Media Connection** (Pressure Port)

**03** = 1/4" NPT Male 09 = 7/16-20" 10 = 9/16-18" UNF Male

**13** = G1/4" Male

**Output** B = 4-20mAC = 0-5 vdc

D = 0-10 vdc**K** = Ratio metric .5-4.5 vdc

**Pressure Range** (PSI) V000 V015

V045 V085 V135

**Pressure Type** 

G = Gauge

**Electrical** Connection

**D00** = 9.4 mini DIN **B00** = 3 pin Packard W3P = 3 pin Deutsch

W4P = 4 pin Deutsch Q00 = M12

\*\* Consult factory for further OEM options.

#### Input

Supply Voltage 8-28 VDC

Pressure Range VAC to 10,000 PSI

Proof Pressure 3 - 6,000 PSI = 3x 6,000 - 10k PSI = 2xBurst Pressure 3 - 6,000 PSI = 4x 6,000 - 10k PSI = 3x

Fatigue Life More than 4 million cycles

#### **Performance**

Accuracy 0.4%

Stability 0.2% full scale

Compensated Temperatures -10 to 100°C (14 to 212°F)
Operating Temperatures -20 to 125°C (-4 to 257°F)

Zero and Span Offset Tolerance 1.5%

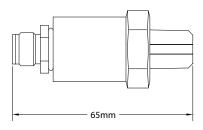
#### **Mechanical Configuration**

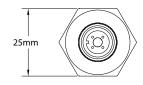
Pressure Port 1/4 NPT (standard) \*

Electrical Connection M12\*, 3 pin Deutsch, 4 pin Deutsch
Sealing Rating IP67 when used with M12 cable assembly

Wetted Parts 316 stainless steel

For best performance, use shielded cables. Mating cable assemblies sold separately. \* Consult factory for further OEM options.

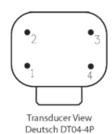




#### **Electrical Connections**

Signal	Function	Color	Pin	<b>Electrical Connector</b>
0-5V	Supply V +	Brown	1	M12
	Output +	White	2	4 not used
	Com	Blue	3	1 - (000) - 3
4-20mA	Supply V	Brown	1	2
	Output	Blue	3	Res.

x4	Pin1	Pin2	Pin3	Pin4
mA	Output+	Supply+	N/C	N/C
V	COM	Supply+	N/C	Output+



- Vacuum ranges to 10,000 PSI
- Various outputs
- Compact designs
- 316 stainless steel wetted parts
- Low cost
- Industrial 1% accuracy
- · Custom outputs and ranges available
- OEM tested and approved

# **Application**

- Hydraulic/mobile hydraulic
- Pneumatic systems
- Food and beverage industry
- Refrigeration systems
- Pumps and compressors
- Energy and water management
- Construction and agricultural equipment

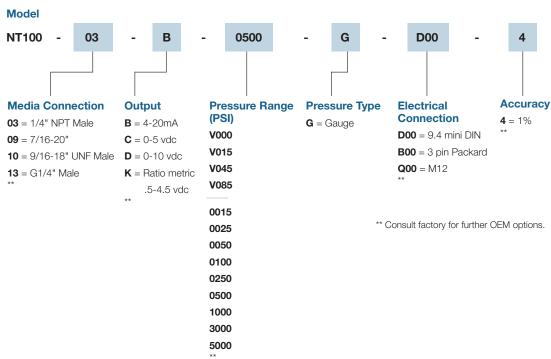


# **Description**

The NT100 Series Pressure Transducer utilizes piezoresistance technology in an all stainless steel body. It is compact in size, has long term stability, is easy to install, and is very economical, as well as reliable.

The NT100 sets a new price-performance standard for low cost, high volume commercial and industrial applications.

# How to Order (Example: Part Number: NT100 - 03 - B - 0500 - G - D00 - 4)



#### Input

Supply Voltage 8-28 VDC

Pressure Range VAC to 10,000 PSI
Proof Pressure 1.5 x full scale
Burst Pressure 3 x full scale

Fatigue Life More than 4 million cycles

#### Performance

Accuracy 1%

Stability 0.2% full scale

Compensated Temperatures -10 to 75°C (14 to 167°F) Operating Temperatures -20 to 80°C (-4 to 176°F)

Zero and Span Offset Tolerance 1.5%

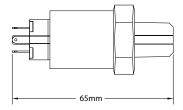
#### **Mechanical Configuration**

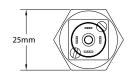
Pressure Port 1/4 NPT (standard) \*

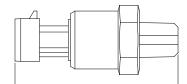
Electrical Connection 9.4 mini DIN, 3 pin Packard \*
Sealing Rating IP65 with standard 9.4 DIN cable

Wetted Parts 316 stainless steel

For best performance, use shielded cables. Mating cable assemblies sold separately. \* Consult factory for further OEM options.









#### **Electrical Connections**

Signal	Function	Color	Pin	<b>Electrical Connector</b>
0-5V	Supply V +	Red	1	DIN 4 pin (9.4)
	Com	Black	2	
	Output	White	3	3
	N/A	N/A	4	$\left(2 \left( \begin{array}{cc} \end{array} \right) \left( \begin{array}{cc} \end{array} \right) \left( \begin{array}{cc} 1 \end{array} \right)$
4-20mA	Supply V	Red	1	4
	Output	Black	2	
0-5V	Com	-	Α	3 pin Packard
	Supply +	-	В	
	Output +	-	С	A B
4-20mA	Output	-	Α	$\left(\left(\begin{bmatrix} A & B \\ C & C \end{bmatrix}\right)\right)$
	Supply +	-	В	

- Vacuum ranges to 285 PSI or 3 to10,000 PSI
- Various outputs
- · Compact designs
- 316 stainless steel housing
- All stainless steel wetted parts
- Low cost
- Industrial 1% accuracy
- Custom outputs and ranges available
- OEM tested and approved
- Low power consumption
- High 125°C (257°F) operating temperature

# **Application**

- Hydraulic/mobile hydraulic
- Pneumatic systems
- Food and beverage industry
- Refrigeration systems
- Pumps and compressors
- Energy and water management
- Construction and agricultural equipment



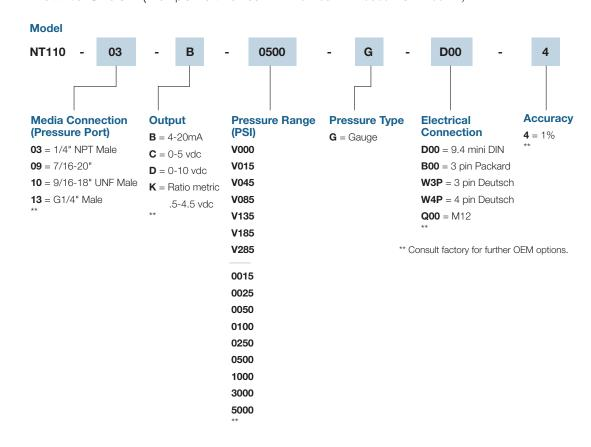
C€ RoHS

# **Description**

The NT110 Series Pressure Transducer utilizes piezoresistance technology in an all stainless steel body. It is compact in size, has long term stability, is easy to install, and is very economical, as well as reliable.

The NT110 sets a new price-performance standard for low cost, high volume commercial and industrial applications.

# How to Order (Example: Part Number: NT110 - 03 - B - 0500 - G - D00 - 4)



#### Input

Supply Voltage 8-28 VDC

Pressure Range VAC to 285 PSI or 3 to 10,000 PSI

Proof Pressure 3 - 6,000 PSI = 3x 6,000 - 10k PSI = 2xBurst Pressure 3 - 6,000 PSI = 4x 6,000 - 10k PSI = 3x

Fatigue Life More than 4 million cycles

#### **Performance**

Accuracy 1% FS, BFSL Stability 0.2% full scale

Compensated Temperatures  $-10 \text{ to } 100^{\circ}\text{C} \text{ (14 to } 212^{\circ}\text{F)}$ Operating Temperatures  $-20 \text{ to } 125^{\circ}\text{C} \text{ (-4 to } 257^{\circ}\text{F)}$ 

Zero and Span Offset Tolerance 1.5%

Current Consumption Approx 3mA for voltage output, 22mA for current output (4-20mA)

Shock 50g, 11ms, 1/2 sign
Vibration 11g peak from 10 to 400 Hz

#### **Mechanical Configuration**

Pressure Port 1/4 NPT (standard) \*

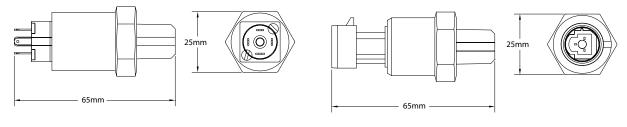
Electrical Connection 9.4 mini DIN, 3 pin Packard \*
Ingress Rating IP65 with standard 9.4 DIN cable

Housing 316 stainless steel

Diaphragm Material 316 SS <1500 psi, 17-4 SS >1500 PSI, wetted parts are SS, no internal O-Rings

Approvals CE

For best performance, use shielded cables. Mating cable assemblies sold separately. \* Consult factory for further OEM options.



#### **Electrical Connections**

Signal	Function	Color	Pin	<b>Electrical Connector</b>	
0-5V	Supply V +	Red	1	DIN 4 pin (9.4)	Load
	Com	Black	2		- + Output
	Output	White	3	3	
	N/A	N/A	4	Black $\begin{pmatrix} 2 & \bigcirc & \begin{pmatrix} 1 & \end{pmatrix} \end{pmatrix}$	Com +2   0   1   v+
4-20mA	Supply V	Red	1	- Diack	4 N/C
	Output	Black	2		0-5VDC Output
0-5V	Com	Black	A	3 pin Packard	3 N/C
	Supply +	Red	В		Output [2] O   17v+
	Output +	White	С	- A B	4 N/C
4-20mA	Output	Black	А		Load
	Supply +	Red	В		4-20mAOutput

• Operating temperature: -40° C to 90° C

• Power supply: 9 VDC to 28 VDC

• Power supply current: 35mA maximum

• Relay output: 250 VAC/220 VDC, 10A maximum

• Relay type: normally open or normally closed

 Media connection: 1/4" NPT standard (consult factory for other options)

• Pressure ranges: up to 10,000 PSI

• Set point and hysteresis: factory programmable

UL recognized component

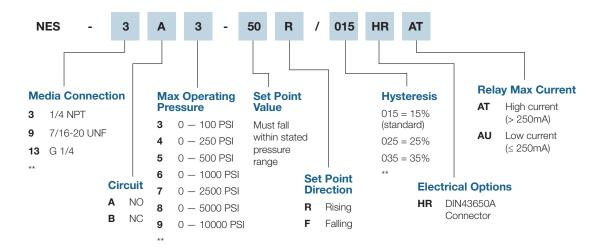


#### **Description**

The NES Electronic Pressure Switch Digital Technology brings a new level of performance to the pressure switch world. The NES features a solid stainless steel long life header/diaphragm for demanding applications where o-rings and creeper compatibility are a thing of the past. The NES houses the proprietary redundant

bridge circuit for high-shock and high-vibration environments making it ideal for off road/mobile hydraulic applications where downtime is not an option. These industry firsts combined with the factory programmable set-point and hysteresis allows for low-cost custom solutions with next day shipments.

#### How to Order (Example: Part Number: NES - 3A3 - 50R/015HRAT)



Pressure ranges and outputs listed above are quick ship versions.

Specifications may change without notice. The information we supply is believed to be accurate and reliable as of this printing. However, we assume no responsibility for its use. While we provide application assistance personally, through our literature and the Nason website, it is up to the customer to determine the suitability of the product in the application.

**Performance** Performance @ 25° C (77° F)

Accuracy: 0.5% of max operating pressure (see ordering code)

Overange Protection: 2x Rated Pressure and optional 4x

Pressure Range: see ordering chart

- up to 10,000 PSI (689 bar)

Burst Pressure: 5x or 20,000 PSI,

whichever is less

Relay Life: >2 million @ 100mA at 240 VAC, Typ\*

Update Time: ≤1msec

Relay Output: 250 VAC/220 VDC, up to 5A standard 10A Max

Relay Max Current: Low Current  $\leq$  250mA,

High Current > 250mA,

10A Max (increased current results in reduced lifecycle\*)

**Environmental Data** 

Compensated Temperatures: -40° to 90° C (-40° to 194° F)
Operating Temperatures: -40° to 90° C (-40° to 194° F)
Storage: -40° to 125° C (-40° to 250° F)

TEB: 1% of max operating pressure (see ordering code)

Long Term Drift: 0.2% FS/year (non-cumulative)

Shock: 2g, 11 ms, 1/2 sine
Vibration: 4g, peak, 30 to 400 Hz

EMI/FRI Protection: Yes Rating: IP65

Approvals: UL (approved connector, max ambient temperature at 55° C for

L relay version; max ambient temperature at 20° C for H relay version)

#### **Mechanical Configuration**

Media Connection: 1/4" NPT Male (standard)
Wetted Material: 17-4PH stainless steel

Electrical Connection: Large DIN

Case: (housing) 304 stainless steel/polycarbonate plastic

#### **Electrical Data**

Excitation: 9-28 VDC, Typ
Output: Relay output
Current Consumption: 35mA max
Reverse Polarity Protection: Yes

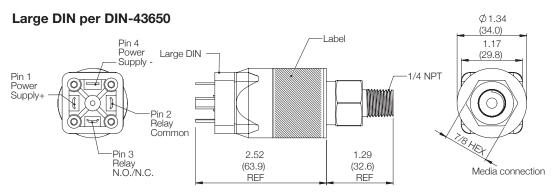
Set Points: No set points in vacuum range, 5 PSI Min set point with <100 PSI, 10%

of configured pressure min set point >100 PSI range

Mating connectors and cable assemblies sold separately.

\*Refer to relay datasheet for lifecycle information: TE connectivity, high current relay, product code PB114024, part number 9-1415029-1.

#### **Electrical Connections**



#### Large DIN per DIN-43650

Pin 1: Power supply +: 9 VDC to 28 VDC

Pin 2: Relay common Pin 3: Relay N.O./N.C. Pin 4: Power supply -

Dimensions are in inches (mm) and for reference only.

• Compensated temperature:  $-40^{\circ}$  C to  $85^{\circ}$  C

• Operating temperature: -40° C to 100° C

• Power supply: 10.5 VDC to 28 VDC

• **Display:** 4-digit, bi-color display (red or green)

 Outputs: Digital: 250 mA max (PNP) or 200 mA max (NPN), or optional analog output: up to 10.5 VDC or up

to 28 VDC (field selectable)

• Media connection: 1/4" NPT, 7/16-20 UNF, G 1/4

• Pressure ranges: Wide variety up to 10K psig



#### **Description**

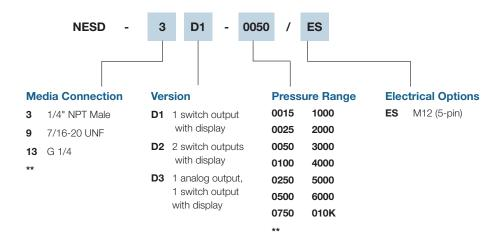
What makes the NESD model stand apart is the unique LED display - which allows for 360° scrolling, or you can lock the display in one location. It also features field-programmable set points and hysteresis.

The NESD model incorporates redundant sensing technology, allowing for notification that

the sensor needs to be replaced before it might fail (maintenance mode), eliminating operational downtime.

The NESD model pressure switch/transducer comes standard with one digital output (NPN or PNP), optional analog output, operates from 10.5 to 28 VDC, and is IP67 certified.

# How to Order (Example: Part Number: NESD - 3D1 - 0050/ES)



<sup>\*\*</sup> Consult factory for further OEM options. Pressure ranges and outputs listed above are quick ship versions.

Specifications may change without notice. The information we supply is believed to be accurate and reliable as of this printing. However, we assume no responsibility for its use. While we provide application assistance personally, through our literature and the Nason website, it is up to the customer to determine the suitability of the product in the application.

PerformancePerformance @ 25° C (77° F)Accuracy:0.5% of max operating pressure

Overange Protection: 2x Rated Pressure or optional 4x and 10x Pressure Range: see ordering chart - up to 10,000 PSI (689 bar)

Burst Pressure: 5x or 20,000 PSI, whichever is less

Pressure Cycles: >100 million
Update Time: ≤1msec

#### **Environmental Data**

Compensated Temperatures: -40° to 85° C (-40° to 185° F)
Operating Temperatures: -40° to 100° C (-40° to 212° F)
Storage: -40° to 125° C (-40° to 257° F)

TEB: 1% BFSL (includes: Non-linearity, Hysteresis and Non-repeatability)

Long Term Drift: 0.2% FS/year (non-cumulative)

Shock: 50g, 11 ms, 1/2 sine
Vibration: 10g, peak, 20 to 2400 Hz

EMI/FRI Protection: Yes
Rating: Up to IP67

#### **Mechanical Configuration**

Pressure Connections: 1/4" NPT Male, 7/16-20 UNF, G1/4 Male

Wetted Material: 17-4PH stainless steel (for other materials consult factory)

Electrical Connection: M12 (5-pin)

Case: (housing) 304 stainless steel and high-impact polycarbonate (display)

#### **Electrical Data**

Power Supply: 10.5-28VDC

Output: 10.5 VDC to 28 VDC at 250 mA max

(PNP) or 200 mA max (NPN) (digital) up to 10 VDC or up to 20 mA (analog)

Field Programmable: up to 10 VDC or up to 20 m/

Output Impedance: <100 Ohms, Nominal Current Consumption: 30 mA at 24V/voltage

30 mA at 24V/voltage output 40 mA at 12V/voltage output 50 mA at 24V/voltage output 60 mA at 12V/voltage output

Output Noise: <2mV RMS

Reverse Polarity Protection: Yes

For best performance use shielded cables.

Mating connectors and cable assemblies sold separately.

#### **Electrical Connections**

# 5-Pin M12 \$\times\_{\text{1.34}} \tag{(34.0)}{\text{1.17}} \tag{(29.8)}{\text{1.4 NPT}} \tag{29.8} Media connection

#### 5-Pin M12

Pin 1: Power supply: 10.5 VDC to 28 VDC

Pin 2: Digital output #2 (optional) or analog output (optional)

Pin 3: Power supply common

Pin 4: Digital output #1

Pin 5: Maintenance mode output

Dimensions are in inches (mm) and for reference only.

- Connects to smartphones and tablets with BLE (Bluetooth® Low Energy)
- Certified Bluetooth® wireless technology
- Pressure ranges from vacuum to 10,000 psi
- Long battery life (proprietary technology)
- 1% standard accuracy with optional 0.25% ultra high accuracy
- Stainless steel and high-impact polycarbonate construction
- · Alarm set points
- Secure field programmable naming
- Patent-pending design
- Schrader, NPT, SAE and G ¼ pressure connection

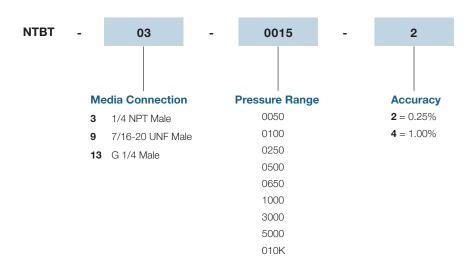


# **Description**

Another industry first! The first Bluetooth®-certified wireless pressure transducer with long battery life and patent-pending design makes the NTBT a perfect fit for many applications for Industrial and Home Automation. Download the free app, install the transducer and wirelessly connect — no confusing wiring to figure out.

Choose the NTBT for virtually anywhere you'd like to monitor pressure without the use of wires — from pneumatic systems, mobile hydraulics, residential and commercial applications to water, hydraulic, irrigation, pools, medical and sprinkler systems. Because it is built on Nason proprietary technology, the NTBT ensures high quality and high accuracy with Nason's quick deliveries and low costs.

#### How to Order (Example: Part Number: NTBT - 03 - 0015 - 2)



**Performance** Performance @ 25° C (77° F)

Pressure Accuracy: 0.25% or 0.2 psi, whichever is greater, 1% BFSL

(includes non-linearity, hysteresis, non-repeatability)

Overange Protection: 2x Rated Pressure

Pressure Range: see ordering chart - up to 10,000 psi (690 bar)

Burst Pressure: 5x or 20,000 psi, whichever is less

Pressure Cycles: >100 million

Update Time: Bluetooth® wireless technology (1sec)

**Environmental Data** 

Compensated Temperatures: -10° to 85° C (14 to 185° F) Operating Temperatures: -40° to 85° C (-40° to 185° F)

Storage: -40° to 125° C (-40° to 257° F) without battery

TEB: 3% BFSL (includes: Non-linearity, Hysteresis and Non-repeatability)

Long Term Drift: 0.2% FS/year (non-cumulative)

Shock: 50g, 11 ms, 1/2 sine
Vibration: 10g, peak, 20 to 2400 Hz

EMI/FRI Protection: Yes Ingress Rating: IP-67

**Mechanical Configuration** 

Pressure Connection: 1/4 NPT Male, 7/16-20 UNF Male, G1/4 Male

Wetted Material: 17-4PH stainless steel

(for other materials consult factory)

Case: (housing) 304 stainless steel and high-impact polycarbonate I

**Electrical Data** 

Power Supply: 3.6V Proprietary replacement battery.

Battery life: 24 months, typical. Battery life is affected by high and low temperatures.

Battery Removal: If the battery pack is removed, you must wait 90 seconds to reinstall

or unit may lock up.

Connection Distance: 250 feet (line of sight)

Compatible Devices: Software: Android - (Version 4.3 or later)

iOS - (Current version and previous one)

Hardware: Android - Device supports Bluetooth Smart (Version 4.0 and later)

iPad Gen 3 - (released March 16, 2012) iPad Gen 4 - (released November 2, 2012) iPad Mini Gen 1 - (released November 2, 2012) iPad Mini Gen 2 - (released November 12, 2013)

iPad Air - (released November 1, 2013) iPhone 5 - (released September 21, 2012) iPhone 5C, 5S - (released September 20, 2013) iPhone 6, 6 Plus - (released September 19, 2014) iPhone 6S, 6S plus - (released Sept 25 2015) iPhone 7, 7 plus - (released Sept 16, 2016)

iPhone 8, 8 plus iPhone X, Xs, Xs Max

- Connects to smartphones and tablets with BLE (Bluetooth® Low Energy)
- Certified Bluetooth® wireless technology
- Pressure ranges from vacuum to 10,000 psi
- Long battery life (proprietary technology)
- 1% standard accuracy with optional 0.25% ultra high accuracy
- Stainless steel and high-impact polycarbonate construction
- · Alarm set points
- Secure field programmable naming
- Patent-pending design
- Number of individual logs: from 15,872 to 32,768
- Email logged files from the FREE app



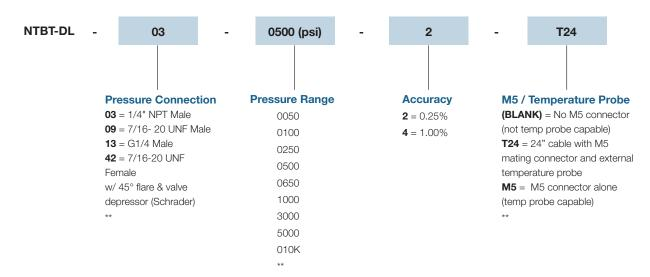
# **Description**

Another Industry First! The first Bluetooth® certified wireless pressure transducer with long battery life and patent- pending design makes the NTBT-DL a perfect fit for many applications for Industrial and Home Automation. The NTBT-DL includes data logging capability to save pressure and temperature data that can be emailed and opened in an excel spread sheet. Download the free app, install the transducer and wirelessly connect - no confusing wiring to figure out.

From HVAC in marine, campers, motorhomes, residential and commercial applications to water, hydraulic, irrigation, pools, medical and sprinkler systems or anywhere you need to monitor pressure without the need of wires.

Because it is built on Nason proprietary technology, the NTBT-DL ensures high quality and high accuracy with quick deliveries, and low costs.

How to Order (Example: Part Number: NTBT-DL - 03 - 0500 - 2 - T24)



<sup>\*\* -</sup> Consult factury for further OEM options.

Pressure ranges listed above are quick ship versions.

All straight-thread o-rings are Viton. It is customer's responsibility to determine compatibility.

**Performance** Performance @ 25° C (77° F)

Pressure Accuracy: 0.25% or 0.2 psi, whichever is greater, 1% BFSL

(includes non-linearity, hysteresis, non-repeatability)

Temperature Accuracy: ±1° C

Overange Protection: 2x Rated Pressure

Pressure Range: see ordering chart - up to 10,000 psi (690 bar)

Burst Pressure: 5x or 20,000 psi, whichever is less

Pressure Cycles: >100 million

Update Time: Bluetooth® wireless technology (1sec)

**Environmental Data** 

Compensated Temperatures: -10° to 85° C (14 to 185° F) Operating Temperatures: -40° to 85° C (-40° to 185° F)

Storage: -40° to 125° C (-40° to 257° F) without battery

TEB: 3% BFSL (includes: Non-linearity, Hysteresis and Non-repeatability)

Long Term Drift: 0.2% FS/year (non-cumulative)

Shock: 50g, 11 ms, 1/2 sine
Vibration: 10g, peak, 20 to 2400 Hz

EMI/FRI Protection: Yes Ingress Rating: IP-67 Approvals: CE

**Mechanical Configuration** 

Pressure Connection: 1/4 NPT Male, 7/16-20 UNF Male, G1/4 Male, 7/16-20 UNF Female

w/45° flare & valve depressor

Wetted Material: 17-4PH stainless steel

(for other materials consult factory)

Case: (housing) 304 stainless steel and high-impact polycarbonate I

**Electrical Data** 

Power Supply: 3.6V Proprietary replacement battery.

Battery life: 24 months, typical. Battery life is affected by high and low temperatures.

Battery Removal: If the battery pack is removed, you must wait 90 seconds to reinstall

or unit may lock up.

Connection Distance: 250 feet (line of sight)

Compatible Devices: Software: Android - (Version 4.3 or later)

iOS - (Current version and previous one)

Hardware: Android - Device supports Bluetooth Smart (Version 4.0 and later)

iPad Gen 3 - (released March 16, 2012) iPad Gen 4 - (released November 2, 2012) iPad Mini Gen 1 - (released November 2, 2012) iPad Mini Gen 2 - (released November 12, 2013)

iPad Air - (released November 1, 2013) iPhone 5 - (released September 21, 2012) iPhone 5C, 5S - (released September 20, 2013) iPhone 6, 6 Plus - (released September 19, 2014) iPhone 6S, 6S plus - (released Sept 25 2015) iPhone 7, 7 plus - (released Sept 16, 2016)

iPhone 8, 8 plus iPhone X, Xs, Xs Max

# **Data Logging**

Measurement Intervals: From 50ms up to 1hr

Fill Until Full: 50ms, 500ms, 1 sec, 5 sec, 10 sec, 30 sec, 1 min, 5 min,

10 min, 20 min, 30 min, 1 hr, 1 day

FIFO: 500ms, 1 sec, 5 sec, 10 sec, 30 sec, 1 min, 5 min, 10 min, 20 min, 30 min, 1 hr, 1 day

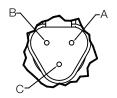
Recording Temperature: External temperature probe required to record temperature data

Storage Modes: Fill Until Full: When memory is full, recording will stop

FIFO (First in/First out): When memory is full, recording will start over from the beginning

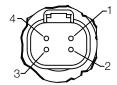
replacing the first recordings with the latest moving forward

## **W3P Connector**



<b>ELECTRICAL CONNECTIONS</b>		
SIGNAL	FUNCTION	PIN
0-5V	SUPPLY V	Α
	OUTPUT +	В
	COM	С
	SUPPLY V	Α
4-20mA	N/C	В
	OUTPUT +	С

#### **W4P Connector**



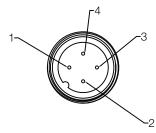
ELECTRI	<b>ELECTRICAL CONNECTIONS</b>		
SIGNAL	FUNCTION	PIN	
0-5V	COM	1	
	SUPPLY V+	2	
	N/C	3	
	OUPUT +	4	
4-20mA	OUTPUT +	1	
	SUPPLY +	2	
	N/C	3	
	N/C	4	

# 3 PIN Packard Connector for B00 Option



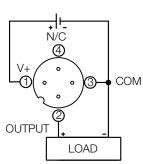
ELECTRICAL CONNECTIONS			
SIGNAL	FUNCTION	PIN	
0-5V	COM	Α	
	SUPPLY +	В	
	OUTPUT +	С	
	OUTPUT	Α	
4-20mA	SUPPLY +	В	

# M12 4 PIN Connector for Q00 Option

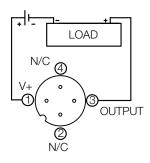


<b>ELECTRICAL CONNECTIONS</b>		
SIGNAL	FUNCTION	PIN
0-5V	SUPPLY V+	1
	OUPUT	2
	COM	3
	N/C	4
4-20mA	SUPPLY V+	1
•	N/C	2
	OUPUT	3
	N/C	4

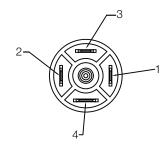




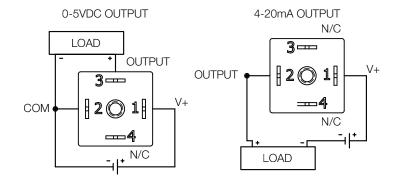
4-20mA OUTPUT



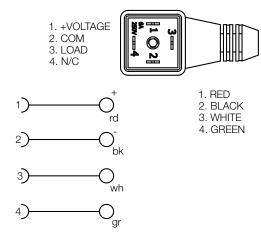
# 9.4 DIN Connector for D00 Option



ELE	ELECTRICAL CONNECTIONS			
SIGNAL	FUNCTION	COLOR	PIN	
0-5V	+POWER SUPPLY	RED	1	
	-COMMON	BLACK	2	
	OUTPUT	WHITE	3	
	*DIGTAL OUTPUT	GREEN	4	
4-20mA	+POWER SUPPLY	RED	1	
	OUTPUT	BLACK	2	
	N/C	N/C	3	
	N/C	N/C	4	
		*(OPT	TIONAL)	



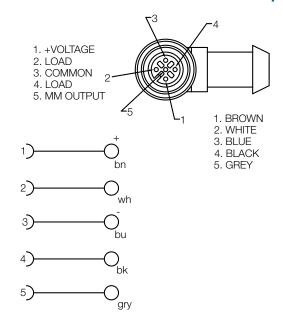
# 9.4mm DIN Cable Assembly



PART #	* = LENGTH
NTC91	1 METER
NTC93	3 METERS

CABLE: PUR - 4 X 22AWG SHIELDED

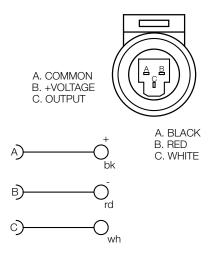
# M12, 5 PIN IP67K Cable Assembly



PART #	* = LENGTH
NTCM1251	1 METER
NTCM1253	3 METERS

CABLE: PVC - 5 X 22AWG SHIELDED

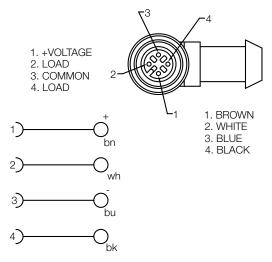
# 3 PIN Packard Cable Assembly



PART #	* = LENGTH
NTCPAC1	1 METER
NTCPAC3	3 METERS

CABLE: PVC - 4 X 22AWG

# M12, 4 PIN IP69K Cable Assembly



PART #	* = LENGTH
NTCM121	1 METER
NTCM123	3 METER

CABLE: PUR - 4 X 22AWG SHIELDED

# **Diaphragm Compatibility**

Media	Buna	EP	Viton
Acetic Acid		•	
Acetone		•	
Acetylene	•		
Air	•		
Alcohols	•		
Alkalies (Weak)	•		
Alkalies (Strong)		•	
Ammonia (Anhydrous)	•		
Ammonia (Hydroxide)		•	
Asphalt			•
Automotive Oils	•		
Beer	•		
Benzene			•
Boric Acid	•		
Brake Fluid		•	
Bunker Oil	•		
Butane	•		
Butyl Cellosolve		•	
Carbon Dioxide	•		
Carbon Monoxide	•		
Cellube		•	
Chiorobenzene			•
Citric Acid	•		
Coke Oven Gas			•
Coolanol	•		
Diesel Fuels	•		
Di-Ester Lube (MIL-L-7808)			•
Dowtherm A&E		•	
Ethanol	•		
Ether		•	
Ethylene	•		
Ethylene Glycol	•		
Freon 11, 12, 112, 114	•		
Freon 22		•	
Fyrquel		•	
Fuel Oil	•		
Gasoline	•		
Glycerin	•		
Helium	•		
Hexane	•		

Media	Buna	EP	Viton
Hydraulic Oil (PET Base)	•		
Hydrocarbons	•		
Hydrogen	•		
Hydrogen Sulphide		•	
Isopropanol		•	
JP-3-6	•		
Kerosene	•		
LPG	•		
Lube Oil (PET base)	•		
Methanol	•		
MEK		•	
Mineral Oil	•		
Motor Oils	•		
Naptha		•	
Natural Gas			
Nitric Acid		•	
Nitrogen			
Oleum Spirits			•
Oxygen	•		
Ozone		•	
Crude Oil			
Phosphoric Acid			•
Propane			
Propanol	•		
Pydraul		•	
Shell Iris 902	•		
Silicone Greases	•		
Silicone Oils	•		
Skydrol 500 & 7000		•	
Soap Solutions	•		
Steam Below 320°F		•	
Stoddard Solvent	•		
Sulfuric Acid			•
Tolulene			•
Transmission Fluid A			
Trisodium Phosphate	•		
Turpentine		•	
Water to 220°F (104°C)	•		
Water to 302°F (150°C)		•	
, -1			

Other diaphragm materials are available. Consult factory for stock.

**Temperature Conversions -** [Formula °C = 5/9 (°F - 32°) °F = (9/5 °C) +32°]

°C	°F	°C	°F	°C	°F	°C	°F	°C	°F
40	104.0	62	143.6	84	183.2	106	222.8	128	262.4
41	105.8	63	145.4	85	185.0	107	224.6	129	264.2
42	107.6	64	147.2	86	186.8	108	226.4	130	266.0
43	109.4	65	149.0	87	188.6	109	228.2	131	267.8
44	111.2	66	150.8	88	190.4	110	230.0	132	269.6
45	113.0	67	152.6	89	192.2	111	231.8	133	271.4
46	114.8	68	154.4	90	194.0	112	233.6	134	273.2
47	116.6	69	156.2	91	195.8	113	235.4	135	275.0
48	118.4	70	158.0	92	197.6	114	237.2	136	276.8
49	120.2	71	159.8	93	199.4	115	239.0	137	278.6
50	122.0	72	161.6	94	201.2	116	240.8	138	280.4
51	123.8	73	163.4	95	203.0	117	242.6	139	282.2
52	125.6	74	165.2	96	204.8	118	244.4	140	284.0
53	127.4	75	167.0	97	206.6	119	246.2	141	285.8
54	129.2	76	168.8	98	208.4	120	248.0	142	287.6
55	131.0	77	170.6	99	210.2	121	249.8	143	289.4
56	132.8	78	172.4	100	212.0	122	251.6	144	291.2
57	134.6	79	174.2	101	213.8	123	253.4	145	293.0
58	136.4	80	176.0	102	215.6	124	255.2	146	294.8
59	138.2	81	177.8	103	217.4	125	257.0	147	296.6
60	140.0	82	179.6	104	219.2	126	258.8	148	298.4
61	141.8	83	181.4	105	221.0	127	260.6	149	300.2

# **Pressure Conversion Formulas**

Into > Multiply by To Convert	PSI	H2O (15°C)	mmHg (0°C)	"Hg (0°C)	Millibar	Bar	Kg/Cm2	kPa
PSI	•	27.70	51.71	2.036	68.95	0.06895	0.07031	6.895
"H2O (15°C)	0.03609	•	1.867	0.07349	2.489	0.002489	0.002538	0.249
mmHg (0°C)	0.01934	0.5357	•	0.03937	1.3333	0.0013333	0.0013596	0.113
"Hg (0°C)	0.4912	13.61	25.40	•	33.86	0.03386	0.03453	3.386
Millibar	0.0145	0.4018	0.750062	0.02953	•	0.001	0.0010197	0.09998
Bar	14.50	401.8	750.062	29.53	1000	•	1.0197	99.98
Kg/Cm2	14.22	394.05	735.559	28.96	980.7	0.9807	•	98.05
kPa	0.145	4.016	7.519	0.2953	10.002	0.010	0.0102	•

#### **Glossary of Terms**

#### **Snap-Action Switches**

Nason uses only the highest quality snap-action electrical switches which insures a positive, instantaneous electrical contact under all operating conditions. Nason electrical switches are UL, CSA, CE, and military listed. Ask about our new environmentally sealed snap-action switch.

#### **Diaphragms**

Nason pressure switches incorporate elastomer diaphragms to provide a positive media seal. Nitrile is the material of choice for most applications. Ethylene propylene, fluorocarbon, fluorosilicon, and neoprene are readily available for specific applications.

#### **Differential**

A distinct change in pressure (or temperature for temperature switches) is necessary to reset a Nason snap-action switch to its original electrical state. This feature prevents "searching" and maximizes switch and system life. Catalog ranges are typical mid-range and can be varied with special construction.

#### **Electrical Connections**

A wide variety of electrical connectors are readily available for most applications. Screw terminals, wire leads, blades, studs, conduit, automotive DIN and military connectors are stock items.

#### **Media Connections**

Nason's offering of media connections is unmatched in the industry. NPT, BSP, SAE, JIS, DIN, MS and many others are readily available.

#### **Electrical Circuits**

A unique variety of electrical contact arrangements allows the system designer to achieve complex logic at minimal cost. Contact arrangements up to form ZZ and isolated dual set points are available.

#### **Electrical Rating**

Most Nason switches are available in a nominal 5 or 10 AMP rating. Gold plated contacts for low current and 25 AMP ratings are also available.

#### Life

The operational life of a Nason switch is normally in excess of one million cycles. Operating life depends on many variables, and specific tests should be run if marginal conditions exist.

#### **Application**

Nason switches are used successfully in a great variety of pneumatic and hydraulic applications. Military vehicles and equipment, aviation, marine, machine tools, farm and construction equipment, process equipment, medical equipment, and industrial machinery are typical applications.

#### Customization

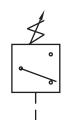
Nason has the experience and willingness to customize any switch to meet specific application requirements. Special media connections, electrical connections, circuitry and construction materials can be designed and produced as needed.

#### **Installation Torques**

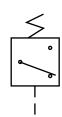
Pressure Switch - 10 ft lbs
Temperature Switch - 14-15 ft lbs.

# Circuitry

Adjustable Pressure Switch Component Symbol



Fixed Pressure Switch Component Symbol





# CHECK OUT nasonptc.com/configure to create your own custom CAD file

#### WARRANTY:

It is the sole responsibility of the user to determine the suitability of any product or information supplied by Nason for any application or use by the user.

ALL ORDERS FOR PRODUCT ARE SUBJECT TO THE FOLLOWING: Nason warrants each product to be free from defects in material and workmanship under normal use and service. Nason's obligation under this warranty is limited to repairing or supplying, at our option, a part or parts to replace any defective part or parts which fail, within one (1) year from date of shipment. No product shall be returned without prior authorization. If authorized, the transportation charges shall be prepaid to Nason, Walhalla, South Carolina. Unauthorized returns will not be accepted.

The provisions of this warranty shall not apply to any part or parts which have been subject to misuse, negligence or accident, or which have been repaired or altered in any way so as in the judgment of Nason to affect adversely its performance, stability or reliability.

Nason neither assumes nor authorizes anyone to assume for it any other obligation or liability for any loss or damage, either direct, incidental or consequential, resulting from or arising out of or in connection with any of its defective part or parts.

THIS WARRANTY IS EXPRESSLY IN LIEU OF ANY AND ALL OTHER WARRANTIES, EXPRESSED OR IMPLIED, INCLUDING ANY IMPLIED WARRANTY OF MERCHANTABILITY OR FITNESS FOR A PARTICULAR PURPOSE, AND OF ANY OTHER OBLIGATION OR LIABILITY ON THE PART OF NASON OF ANY NATURE WHATSOEVER.



For Nason's catalog of pneumatic and hydraulic automation products call toll-free 800.229.4955 or visit our website at www.nasonptc.com

1307 S Highway 11 • Walhalla SC 29691 800.229.4955 • Phone: 864.638.9521 Fax: 864.638.7903 • Orders: 800.229.4955 www.nasonptc.com